

HIRASING IN CONFORMULA TO DO IN CONFORMULA TO DO IN CONFORMULA THE STORE 21 PART. 11. High purity sealing and component solutions for the food-, pharma- and biochemical industry

DOCUMENTATIENUMMER VAN DEZE PUBLICATIE: **2 5 4 0 0 2** (2001) VOOR MEER INFORMATIE OVER DE INHOUD, BEL:



ERIKS nv Boombekelaan 3, B-2660 Hoboken, België info@eriks.be www.eriks.be





Table of contents

1. Introduction FDA concept	page 4
Seals 2. O-rings	8
3. Rubber cords	21
4. Oil seals / V-seals	23
5. Rubber profiles	24
6. Rubber moulded parts	28
7. Triclover gaskets	30
8. Kalrez [®] Sanitary seals	42
9. Hydraulic & pneumatic seals / wipers	43
10. Eriflon PTFE Lip Seals	44
11. Eriseals	46
12. Hoses	47
13. Gaskets	51
Pump packings 14. Mechanical seals	54
15. Braided packings	56
Valves 16. Diaphram valves	58
17. Engineering plastics	59
18. Lubrificants	60
19. Rubberqualities	70
20. Addendum	71
21. Glossary	72

Responsibility

All technical information in this brochure has been selected with the utmost care. Nevertheless, we are not responsible for incorrect details in this brochure.



This information has been carefully prepared to help in selecting the correct elastomer or perfluorocarbon utilized in high puritiy sanitary hygenic seals where critical pure water, process fluids (both ambient and hot) and SIP environments exist. The intention is to consider the different uses, applications and conditions to determine the most favorable seal and gasket material for each application.

The three main goals of this brochure are to be of help:

- To protect products from contamination, spalling, particulates and TOCs resulting from the use of improper sanitary gasket material.
- To protect facilities from unneccessary downtime associated with sanitary gasket failure and replacement from use of improper gasket material.
- To provide a standard of consistency of sanitary gaskets selection between multiple facilities.



1. Introduction FDA concept

In the processing of food, there are situations where significant contact of the food with rubber products can occur. The unique properties of rubber as a flexible and elastic material lead to the use of rubber in conveyor belting, hosing, seals and gaskets etc. A wide variety of rubber compound types can be employed.

For the various food industries, the times, temperatures and areas of contact vary greatly, and these parameters have a profound effect on the potential of species to migrate from the rubber component into the food. In general, the use of rubbers for mainly processing applications means that the contact times with food are short (e.g. minutes). This is different to plastics which, when used as packaging materials, often have long contact times (e.g. weeks).

It is obviously inherently undesirable for any chemical species to migrate into a foodstuff during either processing or storage. It is therefore important to understand how rubber products might affect the quality of foodstuffs due to the migration of chemicals by obtaining data on both the types of species that migrate and the extent of migration. Given that rubber components are produced from complex formulations, and that chemical modification occurs during any vulcanisation step, prediction of migration data may be difficult; certainly more difficult than it is for the majority of plastics.

Rubber constituents which can potentially migrate include low molecular mass monomers, vulcanising agents, antidegradants, plasticisers, oils and waxes and their breakdown products. For example, polar plasticisers such as di-2-ethylhexyl phthalate are readily soluble in alcohol, so plasticised rubber should not be used in contact with alcoholic drinks. Similarly, the acrylonitrile monomer is of concern to health and is not permitted to migrate at detectable levels, so levels of free monomer are tightly controlled during production. Rubbers intended for food contact use are normally compounded to compositional guidelines given in legislation.

Migration data from a rubber product are expressed in terms of overall migration and specific migration. In the case of overall migration, it is only the mass of migrating material under a given set of conditions that is of interest and no consideration as to its composition is given. With specific migration, analysis techniques are chosen that can quantify individual chemical species. Overall tests can be used to assess the quality and suitability of a rubber compound for a food contact application, whereas specific tests are targeted on chemical species that are known to give particular health and safety concerns.

When it comes to designing migration experiments, a worse case scenario is often set up. This involves maximising the potential for migration for a given system by choosing the highest values for parameters such as temperature, contact area and contact time for the testing. If the migration values obtained are still within the legislative limits, a margin of safety is obtained for the everyday use of the rubber product.

The objective of this catalogue is to present the different products with FDA compliancy to our customers.

More details can be achieved on request.

1. Introduction FDA concept

1.1. Rubber components used in food processing operations

Rubber components used in contact with food were found to be generally restricted to the situations shown in Table 1.

Other uses of rubber components were found, which do not fit into the listed categories, e.g. silicone sweet moulds, rubber skirting, paddle rubber lips, gloves and feather pluckers.

1.1.1. Contact areas

Food contact areas of whole assemblies, be these total pipelines, paddle rubber lips, or plate heat exchangers cover a wide range from less than 100 cm² to around 56.000 cm², the plate heat exchanger being the assembly found generally to be associated with the highest contact area.

It is important to make a distinction between the contact area of an individual rubber component (e.g. a plate exchanger gasket) and the total contact area of the assembly the component is in (i.e. the plate heat exchanger). The vast majority of rubber components had individual food contact areas of less than 1000 cm² with around two thirds of these having contact areas of less than 100 cm².

From the categories listed in Table 1, the following rubber components usually have contact areas of less than 200 cm²: general seals and gaskets, plate heat exchanger gaskets, pipe work seals and packaging seals. Pump components, pipe valves and flexible connectors have greater individual contact areas, up to 1.000 cm².Individual components that have contact areas greater than 1.000 cm² tend to have a high aspect ratio, as typified by hoses and conveyor belts. The highest contact area found in the Rapra survey was for a hose at approximately 50.000 cm². However certain conveyor belts had potential contact areas of up to 1.500.000 cm².

Table 1 : Rubber components used in food contact applications

Location	Component
Food transportation	Conveyor belts, hoses and tubing
Pipework components	Seals, gaskets, flexible connectors and butterfly valves
Pumps	Progressive cavity pump stators, diaphragm pumps
Plate heat exchangers	Gaskets
General seals and gaskets	Used in machinery and storage vessels
Packaging seals	Can sealants and bottle seals

1.1.2. Contact times

In general, contact times with rubber components are low, i.e. less than 60 seconds, and the maximum contact time in a plate heat exchanger is reported by manufacturers of these products to be no more than 3 minutes. Few components or assemblies give longer contact times, the exceptions generally being conveyor belts and sweet moulds where contact times were less than 1 hour. One butterfly valve sealing off a soakig tank remained in contact with the food for 24 hours routinely, and beer could reside in beer engines for up to 12 hours. The brewing industry is one process area where contact could occur for periods in the range from seconds to 12 weeks. Meat and poultry nets can remain in contact with the product for up to four weeks. The longest contact times (up to 5 years are possible) occur with packaging seals.

1. Introduction FDA concept

1.1.3. Contact Temperature

The review of the food processing industry indicated that the temperature at which contact with rubber occurs rarely exceeds 80°C.

Temperatures in the range 100-140°C do occur in some processes, e.g. pasteurisation of UHT milk, the production of toffee in silicone moulds and the sterilisation of cans and jars, but the contact time of the food at the elevated temperature is normally reasonably short (<1 hour).

The most extreme temperatures were encountered in the refining of vegetable oils where temperatures in the range 170-250°C were used in the deodorising section of the plant. Fluorocarbon rubbers are required to resist these high temperatures.

Meat and poultry nets may be subject to temperatures up to 250°C for several hours if they are not removed prior to cooking.

1.1.4. Contact Data

The food processing areas reviewed included: a creamery; butter packaging; the production of sugar from sugar beet; breakfast cereal manufacture; a maltings; a brewery; the refining of vegetable oil; chocolate manufacture; sweet production; an abattoir; the processing of baked beans; vending machines; the processing of canned pulses, carrots and potatoes; and the processing of chilled fruit juice and long-life fruit juice. The information collected on food contact with rubber is summarised in Table 2.

	Table 2 : Summary of	the information collect	ted on food con	itact with rubbe	r	
Component	Contact area individual	Contact area	Typical	Maximum	Contact Te	emperature
	component (cm2)	in assemblies (cm2)	contact times	contact time	General	Extreme
Food transportation	Up to 50,000	-	< 1 hr	-	< 85°C	-
Pipework components	< 1,000	< 10,000	< 1 hr	2 weeks	< 140°C	250°C
Pumps	< 10,000	-	< 1 hr	2 weeks	< 85°C	-
Plate heat exchanger	< 1,000	Up to 56,000	< 3 min	-	< 140°C	250°C
gaskets						
General seal & gaskets	< 1,000	Up to 30,000	< 1 hr	12 weeks	< 85°C	-
Packaging seals and	< 1,000	-	Up to 5 years	-	ambient	140°C
closures						
Miscellaneous	< 1,000	-	< 1 hr	4 weeks	< 85°C	250°C

Notes:

1. Potential contact areas could be up to $1.500.00 \text{ cm}^2$ for some conveyor belts

2. May have extended contact times during shut downs. Beer keg seals may have contact times of up to 12 weeks

3. Refining of vegetable oil

4. During pasteurisation/sterilisation

5. Meat and poultry nets

6. Meat and poultry nets if not removed before cooking

1. Introduction FDA-USP concept

1.2. General information on FDA

Since many years ERIKS has a leading role in the production and marketing of high quality seals.

ERIKS has also developed a vast range of elastomeric compounds that are formulated to comply with the regulations issued by the 'United States Federal Food and Drug Administration' (FDA). These regulations are stipulated in **Title 21, chapter 1, subchapter B, section 177.2600 of the 'Federal food and Cosmetic Act**'.

These regulations define which rubber polymers and compounding ingredients can be used in rubber articles, intended for repeated contact with food and preventing the use of dangerous substances that might cause cancer.

1.3. Types of FDA

Two important types (class 1 and class 2) of FDA exist, depending on the percentage of furnace carbon/black that is added to the compound. Class 1: for aqueous and edible oils greasy media; Class 2: for aqueous media.

1.4. Certification

ERIKS guarantees the 'conformity' by:

- strict production methods,
- FDA-sticker is put on the packaging,a certificate of conformity can be
- obtained (on payment) with every delivery.

In general ERIKS guarantees that the FDA-materials are 'FDA-compliant' which means they are composed with ingredients according the FDA-regulations under 1.2. on this page.

1.5. Migration tests FDA

Some compounds have been tested by independent laboratories (for example 'Rapra' in England). Rubber articles intended for repeated use in contact with aqueous food shall meet the following specifications: 'The food-contact surface of the rubber article in the finished form in which it is to contact food, when extracted with distilled water at reflux 20 milligrams per square inch during the first 7 hours of extraction, nor to exceed 1 milligram per square inch during the succeeding 2 hours of extraction'.

Rubber articles intended for repeated use in contact with fatty foods shall meet the following specifications: 'The food-contact surface of the rubber article in the finished form in which it is to contact food, when extracted with n-hexane at reflux temperature, shall yield total extractives not to exceed 175 milligrams per square inch during the first 78 hours of extraction, nor to exceed 4 milligrams per square inch during the succeeding 2 hours of extraction'.

1.6. USP

USP class VI was especially developed for the pharmaceutical industry. This information has been carefully prepared to help in selecting the correct elastomer or perfluorocarbon utilized in high purity sanitary hygenic seals where critical pure water, process fluids (both ambient and hot), and SIP environment exist. The intention is to consider the different uses, applications and conditions to determine the most favorable gasket material for each application. The following criteria is used in determining correct sanitary gasket materials.



- USP Pharmacopoeia Class VI-XXII Certification
- · Cytotoxicity Criteria
- CFR Title 21 Section 177.1550
- CFR Title 21 Section 177.2600
- Traceability: Lot and Batch
- Certification: Lot and Batch
- ASME-BPE Standards
- USD Standards
- 3-A Sanitary Standards
- Current Good Manufacturing Practices (CGMP)
- Manufacturer data and specifications
- Consultation with various pharmaceutical users

The gasket materials considered are Tef-Steel® (Teflon/Stainless Steel), Teflon® (PTFE), Silicone (platinum), Viton®, EPDM and Buna-N.

The 3 main goals are:

- To protect products from contamination, spalling, particulates and TOCs resulting from the use of improper sanitary gasket material.
- To protect facilities from unnecessary downtime associated with sanitary gasket failure and replacement from use of improper gasket material.
- To provide a standard of consistency of sanitary gaskets selection between multiple facilities.

Most decisions driving gasket type selection are based on chemistry, temperature, exposure limits, USP, FDA qualifications, and curing methods.



2.1. VulcOrings FDA class 1 (less 10% carbon black)

VulcOrings are produced in small quantities. Inside diameter from 30 mm up to 5.000 mm in different cross-section diameters from 1,78 up to 25 mm. For silicone up to 40 mm diameter. No chemical additif is added in the bonding of the core-ends. Datasheet on request.



VulcOrings, class 1				
Compound Description			Hardness	
			°Shore A	
Silicone 60 FDA GP60	VulcOring - Silicone 60, transparent	FDA, WRC	60	
Silicone 70 FDA GP70	VulcOring - Silicone 70, transparent	FDA, WRC	70	
Silicone 75 FDA MC203	VulcOring - Silicone 75, red	FDA	75	
Silicone 80 FDA GP80	VulcOring - Silicone 80, transparent	FDA, WRC	80	
EPDM 75 FDA MC 187	VulcOring - EPDM 75, black	FDA	75	
NBR 75 FDA MC 185	VulcOring - NBR 75, black	FDA	75	
Viton [®] 75 FDA MC 172	VulcOring - Viton® 75, black	FDA	75	
Viton [®] 75 FDA MC 205	VulcOring - Viton® 75, white	FDA	75	
Neoprene® FDA MC 186	VulcOring - Neoprene® 75, black	FDA	75	
Note: These compounds	can also be produced as compressi	on moulded	O-ring.	

2.2. O-rings Silicone FDA class 1

ERIKS O-rings, compressed moulded, produced in smaller quantities Datasheet on request.

Silicone, class 1		
Compound	Colour	Hardness ° Shore A
S 40 H	white	40
S 40 T	transparent	40
S 50 H	white	50
S 50 T	transparent	50
S 55 T	transparent, Platinum cured, less extractabels	50
S 60 H	white	60
S 60 T	transparent	60
S 65 R	red	65
S 65 T	transparent, Platinum cured, less extractabels	60
S 70 H	white	70
S 70 T	transparent	70
S 75 T	transparent, Platinum cured, less extractabels	70
S 80 H	white	80
S 80 T	transparent	80
S 1/70	Ral 3000 red (also KTW approved; only injection moulded)	70
S 1/60	Ral 3000 red (also KTW-WRC approved; injection moulded)	60





2.3. O-rings EPDM / NBR / Neoprene®-FDA

ERIKS O-rings, compressed moulded, produced in smaller quantities Datasheet on request.

1	
	J

Compound	Colour	Hardness ° Shore A
E 50 Q	black (peroxide cured)	50
E 60 H	white - class 1	60
E 70 H	white - class 1	70
E 70 Q	black (peroxide cured)	70
E 80 Q	black (peroxide cured)	
E 80 H	white - class 1	80
E 90 Q	black (peroxide cured)	90
TIMO 70	<pre>black (FDA-WRC-NSF-KTW approved; only injection moulded)</pre>	70
TIMO 1-70	black (FDA-KTW approved; only injection moulded)	70
1520	black - ACS	70

Compound	Colour	Hardness ° Shore A
N 70F class 1	black	70
N 70W class 1	white - class 1	70
N 80F class 1	black	80
N 90F class 1	black	90
NBR 70 class 1	black	70
WRC 70	FDA-KTW-DVGW approved;	70
	(only injection moulded)	

CR (Neoprene®), class 2			
Compound	Colour	Hardness ° Shore A	
C 70F class 2	black	70	
C 70H class 2	white - class 1	70	

ERIKS

2. O-rings

2.4. O-rings Viton[®] FDA

ERIKS offers you a number of compounds with approval for contact with food stuffs.

These compounds meet the demands according to the FDA Regulations, title 21, Chapter 1, Subchapter B, Paragraph 177.2600 for use in contact with unpacked food stuffs.

For seals, two relevant FDA classes exist: firstly, Class 2 for contact with liquids and drinks and Class 1 for contact with milk, milk-derived products and edible oils. Our standard Viton® FDA O-rings

meet Class 1 requirements.





We offer:

FDA-approved Viton® Compounds for direct contact with food-stuff: class 1 Compound Colour Hardness ° Shore A V-178 FDA red 75 V-180 FDA white 75 MC172 (VulcOring) 75 black MC205 (VulcOring) white 75

Last but not least, we can supply a number of compounds, hardness varying from 60 to 95° Shore, that also meet FDA Class 2. We kindly invite you to contact us for further information.



2.5. O-rings Kalrez® FDA

Kalrez® perfluoroelastomer parts are not routinely tested using the USP testing protocol. Cured samples made only from compounds 6221 and 6230 have been tested in accordance with USP protocols and meet the requirements of a USP Class VI polymer. USP testing was done to support use of Kalrez® parts in pharmaceutical processing and food processing applications. While USP Class VI compliant materials are not required for pharmaceutical and food processing applications, many pharmaceutical and food processing customers, including customers seeting ISO-9000 certification, have requested compliance. Testing of any finished article that incorporates Kalrez® perfluoroelastomer parts is the responsibility of the manufacturer or seller of the finished article if certification that meets USP standards is required.

Note:

Ask our engineers for calculation of the right Kalrez® O-Ring for your application

Medical use

Caution: Do not use Kalrez® perfluoroelastomer parts in medical applications involving implantation in the human body. For other medical applications, see DuPont Dow Elastomers Medical Applications Policy, H-69237. DuPont Dow Elastomers will not sell or support products for implantation in the human body. DuPont Dow Elastomers does not make surgical or medical grades of Kalrez® perfluoroelastomer parts and does not guarantee continuity of process in our manufacturing operations as changes may occur from time to time.

Kalrez® gains Food Contact Substance Notification

We are very pleased to announce that the United States Food and Drug Administration (FDA) has reaffirmed the compliance of Kalrez® 6221 and 6230 perfluoroelastomer parts for repeated use in contact with food.

Food Contact Substance Notification FCN000101 describing perfluorocarbon cured elastomers Kalrez® 6221 and 6230 became effective on December 19, 2000. Meeting this stringent requirement in addition to existing compliance with FDA 21CFR177.2600 reinforces DuPont Dow's determination to exceed standards used by the pharmaceutical industry. The notification process for food contact substances, described in section 409(h) of the Federal Food, Drug and Cosmetic Act (FFDCA), emerged in 2000 as the primary method by which the FDA authorises the use of food additives that are food contact substances. A notification for a food contact substance contains sufficient information to demonstrate that the substance is safe for the intended use that is the subject of the notification (21U.S.C.348(h)(1)).



Proven suitability for food and pharma processing

DuPont Dow Elastomers welcomes the new legislation as an opportunity to reaffirm the suitability of Kalrez® 6221 and 6230 perfluoroelastomer parts for repeat use food contact applications. The FCN requires Kalrez® 6221 and 6230 to meet extractable levels not to exceed 0.2 milligrams per square inch. This provides further confirmation of the low risk of contamination from Kalrez® parts, the long term sealing solution for challenging food and pharmaceutical applications.

Statement of Compliance

Kalrez[®] parts made from compounds 6221 and 6230 meet the extractive requirements of 21CFR177.2600(E) and may be used for repeated use in compliance with the Food, Drug and Cosmetics Act and all applicable food additive regulations. Kalrez® parts made from compounds 6221 and 6230 have been tested in accordance with the United States Pharmacopeia Class VI (USP Class VI) testing protocol. Testing using the protocols cited above was performed by an external testing facility in compliance with 21 CFR, Part 58 Good Laboratory Practice for Nonclinical Laboratory Studies.

6221 and 6230 offer excellent steam cycling resistance and reduce extractables from sealing materials to trace levels.

2.5. O-rings Kalrez® FDA

Kalrez[®] Perfluoroelastomer Parts for Pharmaceutical and Food Handling Applications

Kalrez® parts made from compounds 6221 and 6230 provide superior chemical resistance and low contamination from extractables in pharmaceutical and food handling applications where FDA compliance is required. Compounds 6221 and 6230 are especially suited for Water For Injection (WFI) systems, Steam-In-Place (SIP) cleaning and other critical systems.

Thermal Stability

Unlike other elastomeric seals made with FDA compliant elastomers, Kalrez® perfluoroelastomer parts are thermally stable up to 260°C, permitting use in applications such as Stage II Sterilization processes, where other elastomers lose their sealing capabilities.

Aggressive Water Resistance

In aggressive pharmaceutical and semiconductor processing environments, seal failure from excess swelling, embrittlement or decomposition can cause unscheduled downtime or product contamination. Elastomeric

Chemical	Kalrez	EPDM	SI	FKM
Acetic acid	A	A	A	В
Acetone	А	Α	С	U
Citric acid	А	А	А	
Hydrogen peroxide	А	В	В	В
Isopropyl alcohol	A	А	A	
Metthyl ethyl ketone	А	А	U	U
Mineral oil	A	U	В	А
NaOH	A	A	В	В
Nitric acid	A	В	В	А
Sodium Hypochlorite	A	В	В	А
Soybean oil	A	С	A	А
Steam (<150°C)	A	A	С	U
Steam (>150°C)	A	С	U	U
Toluene	A	U	U	А
Xylene	А	U	U	А
Maximum Service Temp.	260°C	135°C	200°C	200°C

Table 1- Elastomer Chemical Compatibility *

A = little or no effect ; B = slight swelling and/or loss of physical properties ; C = moderate to severe swelling and/or loss of physical properties/limited functionality ; U = not suitable or recommended.

* Data has been drawn from DuPont Dow Elastomers tests and industry sources. Data is presented for use only as a general guide and should not be the basis of design decisions. Contact DuPont Dow Elastomers for further information.

Compound	Kalrez® 6221	Kalrez® 6230
Colour	White	Black
Durometer hardness, Shore A, points±5	70	75
100% Modulus, psi (MPa)	1,050	1,020
Tensile strength at break ⁽¹⁾ , psi (MPa)	2,200	2,400
Elongation at break ⁽¹⁾ , %	150	170
Compression set ⁽²⁾ , 70h at 160°C	20	18

(1) ASTM D412, (500 mm/min) ; (2) ASTM D395 B, Size 214 O-rings

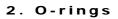
** Typical physical properties should not be the basis of design decisions. Contact DuPont Dow Elastomers for further information.

materials that come in contact with highly pure and aggressive water (e.g. WFI) must be chosen with care in order to prolong seal life. The perfluoroelastomer compounds used in Kalrez® parts have been shown to have extremely low to non-detectable extractable levels in aggressive water systems. Because the perfluoroelastomer polymer in Kalrez® parts is fully saturated, it is also well suited for Ozonated Deionized Water service. Kalrez® parts also exhibit verly low swell and loss of mechanical properties after repeated steam cycling.

General Chemical Resistance

The overall chemical resistance of EPDM's, silicone elastomers and fluoroelastomers (FKM) is limited by their respective polymer structures. Kalrez® parts, on the other hand, offer the same universal chemical resistance as PTFE, but unlike PTFE, they have elastomeric properties, which help them maintain their sealing capabilities. Table 1 lists the chemical compatibility of Kalrez® perfluoroelastomer parts and other elastomers used as sealing materials in the pharmaceutical and food handling industries.





2.6. Teflex encapsulated FDA

Availability

The following are examples of such formats but we would consider any requests for special items not displayed here.

Circular

Circular shapes are by far the most common and account for over ninety percent of the current production. Available from 5 mm inside with no upper diameter limit.

Oval

Oval shapes are used mainly in 'inspection hatch' applications on chemical vessels. We can produce most of the common hatch sizes as well as non standards.

Semi circular

Semi circular shapes are used for both inspection hatch and heat exchanger sealing. There are no standard sizes available but tooling costs are very low so most applications are worth serious consideration.

Square and rectangular

Square and rectangular shapes are used in many applications such as heat exchanger plate and pump housings. All the above shapes (excluding circular) have to be produced with radiused corners and are priced on application.

FEP Jacket on solid Viton® core



This is the most popular combination and indeed the most technically capable in providing a compression seal. The Viton[®] core compound has been specifically formulated to give very low compression set results and this characteristic speeds up the somewhat slow memory of the FEP jacket. The temperature range is -20° to +204°C.

FEP Jacket on solid Silicone core



This combination again is very popular and this is due to lower costs against that of Viton[®] core. Technically it is inferior to Viton[®] except when used for low temperature use. The temperature range is -60° to +204°C.

PFA Jacket on solid Viton® core



PFA offers higher abrasion resistance to that of FEP and the cost is some 50% higher. The temperature range is -20° to $+204^{\circ}$ C.

PFA Jacket on solid Silicone core



This combination is preferred for higher temperature applications. The PFA jacket shares the same temperature service limits as the Silicone core. The temperature range is -60 to $+260^{\circ}$ C.

FEP Jacket on hollow Silicone core



Used commonly where low seal loading is encountered. For slow reciprocating or rotary movement, the hollow core does not offer quite such energising load thus reducing jacket wear and premature failure. Temperature range is -60 to +204°C.

PFA Jacket on hollow Silicone core



Used for the same applications as FEP on hollow Silicone core but when additional abrasion resistance is necessary to prolong the seal life. Temperature range is -60 to +260°C.

FEP Jacket on Solid Viton® or Silicone core



Rectangular and square sections can be produced and we have a standard range of gaskets in the price list section for cam action type hose couplings. These provide a far superior alternative to envelope gaskets or solid PTFE joints. Temperature range is -20°to +204°C.

2.6. Teflex encapsulated FDA

Approvals

Teflon-FEP

21 CFR 177.1550

21 CFR 176.180

21 CFR 176.170

21 CFR 177.1550

21 CFR 175.300

Teflon-PFA

FDA : Food and Drug Administration.

This data pertains to the US Federal Food and Drug Administration regulations governing the use of fluoropolymers as articles or components intended for use in contact with food.

The Teflon FEP and PFA resins used to produce Teflex may be used as articles or components to contact food incompliance with FDA Regulation 21 CFR 177.1550.

This specification includes acceptance by The United States Department of Agricultrue for direct use in contact with meat or poultry food products and Food Industries Supply.

Association Inc. for product contact surfacces for Dairy Equipment.

USP Class VI requirements are met by Teflon FEP and PFA for use in Pharmaceutical Processing.

Teflon FEP is approved for use with potable water under section 5296 certificate no 930716.

21 CFR 177.2600

21 CFR 177.1520

21 CFR 175.105

21 CFR 176.170

P.S. Our Viton[®] can be produced compliant to FDA.

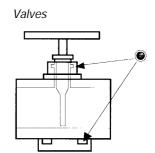
21 CFR 175.105 21 CFR 175.300

21 CFR 176.180

Markets and applications

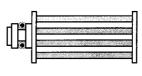
There is hardly a market in which our Teflex O-rings are not currently utilised and they are very well established in the following industries: chemical processing and production, oil extraction, petrochemical refining, pharmaceutical production, food and drink processing, paint and die manufacture refrigeration engineering, cosmetics and perfumery, automotive components and aerospace engineering.

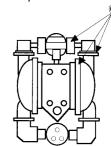
Mechanical seals



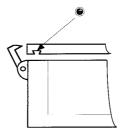
Filter elements


Pumps



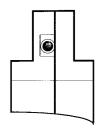


Mixers and vessels





Flanges



14

2.7. Cam Action Coupling Gaskets

We produce a range of Ncap encapsulated FEP/Silicone/Viton® Gaskets which are used as seals for Cam Action Couplings.

A cam Action Coupling as the name implies, is a coupling made usually of steel, aluminium, brass or plastic with two cam acting levers used to lock the male probe into the female coupler.

These couplings are used in a wide range of industries such as Petroleum, Water, Dairy and Food processing, in fact any industry that requires the transporting around of liquids, powders or granules. They are often to be found fastened to flexible hose ends which allow tankers to discharge their loads quickly into containers or storage vessels.

Once locked into place by the cams, a seal is required between the probe and the coupler to stop leakage of produce passing between the two.

Sizes Available

The standard range of sizes we can manufacture are as follows:

Standard sizes							
NB Size OD x ID x Thick							
25.4 (1″)	40.0	26.0	6.50				
31.7 (1.1/4″)	49.8	35.0	6.50				
38.0 (1.1/2″)	55.6	41.0	6.50				
50.8 (2″)	67.0	52.0	6.50				
63.5 (2.1/2″)	78.0	60.0	6.50				
76.2 (3")	95.0	76.0	6.50				

We used to produce sizes above this but the demand reduced beyond economical levels. These gaskets are available with Viton® or Silicone solid core but with the jacket only in FEP.

Prior to utilising Ncap Gaskets, coupling manufacturers would need to ascertain which product would be passing through the coupling in order to select a suitable plain rubber gasket.

The main advantages of using NCAP Gaskets are their FDA and Potable Water status, their ability to withstand steam purging for cleaning, their versatile chemical resistance and the benefits of any product suitability.

Other dimensions

It is possible to make gaskets in other sizes with square or rectagular profiles. However, fluoropolymer profiles are not easy to produce and tooling costs are extremely high.







2.8. USP compliant O-rings

We deliver USP class VI O-rings in:

- Viton[®] 70 black
- PT cured Silicone 70 transparent
- Peroxide cured Silicone 70 transparent
- EPDM 70 black

Our standard program is the AS 568-range.

USP class VI O-rings can be delivered with:

- Custom packaging
- 100% inspection rate
- Sterile packaging
- Cure date
- Batchnumber
- Certification

Join the many companies curing USP class VI products.

The ERIKS USP O-rings are produced to following parameters:

- USP pharmacopoeia class VI-XXII
- Cytotoxity criteria
- CFR Title 21 Section 177.2600
- ASME-BPE Standards
- 3-A Sanitary Standards
- CGMP: Current Good Manufacturing Practices


2.9. Datasheets

We give a few examples of our O-ring data-sheets. Other data-sheets on demand.

MVQ 70 SILICONE-S1/70 FDA					
 Material type : Methyl-vinylsilicone Application : Food, beverage and pharmaceutical industry Temperature range : -65 à +225°C 					
PHYSICAL PROPERTIES:					
Test method	Norm	Test-results			
Hardness	ASTM D 2240	72 +-5° IRHD			
Tensile strength at break	ASTM D 412	8 Mpa			
Elongation at break	ASTM D 412	250%			
Specific weight	DIN 53479	1,20			
Compression set - 70h/150°C, on slab	ASTM D 395 B	18%			
Heat aging 70h/225°C	ASTM D 573				
Hardness change		5			
Tensile strength		-16%			
Elongation break		-20%			
Immersion in ASTM oil n° 1-70/150°C	ASTM D 471				
Hardness change		-3°			
Volume change		+4%			
Tensile change		-2%			
Surface tackiness		none			
Low temperature test Brittleness	ASTM D 2137	non-brittle at -65°C			
Colour		red			



ERIKS



Other information: Conform to AMS 3304G-FDA approved.

MVQ 60 SILICONE CORD 714MP FDA

- Application : Oils, ozon, hot air
- Temperature range : -60 à +200°C


PHYSICAL PROPERTIES:		
Test method	Norm	Test-results
Hardness	DIN 53505	60 +-5° IRHD
Tensile strength at break	DIN 53504	7.5 N/mm ²
Elongation at break	DIN 53505	300%
Specific weight	DIN 53479A	1.13
Compression set	DIN 53517	
24h/175°C, on slab		25%
PROPERTIES:		
temperatures till 200°C		
steam till 130°C		
this is a medical quality		
Low temperature test TR10		
Colour		red

Other information: tolerances foll. DIN 7715 E2.

EPDM 70 - E	70 Q - FDA			
Material type EPDM peroxide cured, formulated to FDA to be non-toxic and non-carcinogenic, Phtalate-free				
Application Excellent water and steam resistant for use in equipment for production of foodstuffs for human consumption				
• Temperature range : -40 à +125°C, sho	rt periods to 150°C			
PHYSICAL PROPERTIES:				
Test method	Norm	Test-results		
Hardness	ASTM D 2240	70 +-5° IRHD		
Tensile strength at break	ASTM 412C	11,2 MPa		
Elongation at break	ASTM 412C	350%		
Specific weight	ASTM D 1817	1,25		
Compression set	ASTM D 395/B	max; 29%		
22h/150°C, on slab				
Compression set in water at 130°C, 28 days	ASTM D 395/B	max; 31%		
Test results following FDA regulations in				
boiling water after 7 hours (limit 20 mg/sq in)		0,24		
n-hexane after 7 hours (limit 175 mg/sq inch)		4,38		
Low temperature test TR10		-40°C		
Colour		black		



ERIKS



Other information:

Can be produced in small quantities, due to compression-moulding production facilities.

FDA GRADES IN VULC-O-RINGS

Material type
 : Neoprene® MC 186 - EPDM MC187 - NBR MC185

- Application : Contact with foodstuff
- Temperature range : -


PHYSICAL PROPERTIES:		
Test method	Norm	Test-results
Hardness	ASTM D 2240	70 +-5° IRHD
Tensile strength at break	ASTM 412	Neop.: 12,3 MPa EPDM: 12,6 MPa NBR: 7,6 MPa
Elongation at break	ASTM 412	Neop.: 482% EPDM: 210% NBR: 288%
Compression set 24h/100°C, on slab	DIN 53517	Neop.: 42% FPDM: 10%
2411/100 C, 011 Stab		NBR: 20%
Heat aging 168h/100°C		
Hardness change	ASTM D 573	Neop.: +8° EPDM: +1% NBR: +7°
Tensile strength change		Neop.: -11% EPDM: -10% NBR: +3%
Colour		black

Other information: Class 1 FDA. Can be produced in small quantities, due to compression-moulding production facilities.



TEFLEX	-SILICONE					
Material type : Silicone O-ring e	encapsulated with FEP	or PFA				
Application : Chemical resistant O-ring where low and high						
 temperatures are required Temperature range : -60° to +204°C (FEP) and +260°C (PFA) 						
• Temperature range : -60° to +204°C ((FEP) and +260°C (PFA)					
PHYSICAL PROPERTIES:						
Test method	Norm	Test-results				
Hardness	ASTM D 2240	70 +-5° IRHD				
Tensile strength at break	ASTM 412	9 MPa				
Elongation at break	ASTM 412	250 %				
		EPDM: 210%				
		NBR: 288%				
Specific weight						
Compression set	ASTM D 395 B	10 %				
22h/100°C, on slab						
FEP-Cover						
Tensile strength	ASTM D 2116	28 Mpa				
Hardness	ASTM D 2240	56 Duro				
Melting point	ASTM D 3418	260°C				
PFA-Cover (on request)						
Tensile strength	ASTM D 2116	28 Mpa				
Hardness	ASTM D 2240	55 Duro				
Melting point	ASTM D 3418	305°C				
Info: PFA has a better chemical,						
heat and wear-resistance than FEP						
Colour		red (silicone)				
		translucent (FEP				





Other information:

On demand we produce silicone hollow O-rings for better flexibility;

• Other silicone colours on demand;


• FEP and PFA are compliant to FDA 21 CFR 177.1550 and USP Class VI for pharmaceutical use;

• PFA withstands 260°C.

Material type : Copolymer of vinylic	dene fluoride and he	exafluoropropylene
Application : Food industry for us	se in aqueous or fat	ty food.
Temperature range : -10° to +200°C		
Physical properties:		
Test method	Norm	Test-results
Hardness	DIN 53519	70 +-5° IRHD
Tensile strength at break	DIN 53504	min. 13 MPa
Elongation at break	DIN 53504	min. 170 %
Specific weight	ASTM D 1817	1,84
Compression set	ISO 815	9,6 %
24h/200°C, on o-ring		
Heat ageing 70h/200°C	DIN 53508	
Hardness change		max. +3°
FDA regulations:		
These compounds has been tested foll. the		
FDA Regulations Title CFR 21 Section 177.2600.		
Extraction Hexane 7h	175 mg/inch ²	1mg/inch ²
Extraction Hexane 2h supplementary	4 mg/inch ²	<1mg/inch ²
Extraction boiling water 7h	20 mg/inch ²	<1mg/inch ²
Extraction boiling water 2h supplementary	1 mg/inch ²	<1mg/inch ²
Low temperature test TR 10	ASTM D 1329	-16°C
Colour		black



ERIKS



OTHER DATASHEETS ON REQUEST

This information is, to the best of our knowledge, accurate and reliable to the dta indicated. The above mentioned data have been obtained by tests we consider as reliable. We don't assure that the same results can be obtained in other laboratories, using different conditions by the preparation and evaluation of the samples.

ERIKS

3. Rubber cords

3.1. Silicone FDA cords

This overview gives the stock FDA-Silicone dimensions. We produce other sections on request.

	500	one cord from sto	JCK
		VMQ 60	VMQ 60
		Silicone	Silicone
		714 BF	714 MP
		Tol E2	Tol E2
		FDA/BGA	FDA/BGA
			Med/pharma
Ø (mm)		Transparent	red
2	Art. nr.	10000485	
	Stock	Х	
	L. max.	600 m	
2,50	Art. nr.	10000560	
	Stock	Х	
	L. max.	600 m	
2,62	Art. nr.	10000486	
	Stock	Х	
	L. max.	600 m	
3	Art. nr.	10000487	
	Stock	Х	
	L. max.	600 m	
3,53 A	Art. nr.	10000448	
	Stock	X	
	L. max.	200 m	
4	Art. nr.	10000489	10000552
	Stock	X	X
	L. max.	200 m	200 m
5	Art. nr.	10000490	200 111
5	Stock	X	
	L. max.	200 m	
5,70	Art. nr.	10000491	
5,10	Stock	X	
	L. max.	150 m	
6	Art. nr.	10000492	10000493
0	Stock	X	100004 <i>3</i> 3
	L. max.	100 m	100 m
7	Art. nr.	10000494	10000553
/	Stock	X	X
0	L. max.	100 m	100 m
8	Art. nr.	10000496	10000495
	Stock	Χ	Χ
0	L. max.	100 m	100 m
9	Art. nr.	10000497	
	Stock	X	
	L. max.	50 m	

	Silicone	Silicone
	714 BF	714 MP
	Tol E2	Tol E2
		FDA/BGA
		Med/pharma
	Transparent	red
Art. nr.		10000499
Stock	Х	Х
	50 m	50 m
Art. nr.	10000500	10000501
Stock	Х	Х
L. max.	50 m	30 m
Art. nr.	10000561	
Stock	X	
L. max.	50 m	
Art. nr.	10000562	10000554
Stock	Х	Х
L. max.	20 m	20 m
Art. nr.	10000502	
Stock	Х	
L. max.	25 m	
Art. nr.		10000556
Stock		Х
L. max.		20 m
Art. nr.	10000503	
Stock	Х	
L. max.	25 m	
Art. nr.	10000563	
Stock	Х	
L. max.	25 m	
Art. nr.	10000564	10000559
Stock	Х	Х
L. max.	25 m	20 m
Art. nr.		10000557
Stock		Х
L. max.		20 m
Art. nr.		10000558
Stock		Х
L. max.		20 m
Art. nr.	10000565	
Stock	Х	
L. max.	20 m	
	Stock L. max. Art. nr. Stock L. max.	Tol E2 FDA/BGA Transparent Art. nr. 10000498 Stock X L. max. 50 m Art. nr. 10000500 Stock X L. max. 50 m Art. nr. 10000561 Stock X L. max. 50 m Art. nr. 10000561 Stock X L. max. 50 m Art. nr. 10000562 Stock X L. max. 20 m Art. nr. 10000502 Stock X L. max. 25 m Art. nr. 10000503 Stock X L. max. 25 m Art. nr. 10000563 Stock X L. max. 25 m Art. nr. 10000564 Stock X L. max. 25 m Art. nr. 10000564 Stock X L. max.

Silicone cord from stock

We produce other cord FDA qualities (Viton®, EPDM, CR, PUR, etc.) on request. Following compounds are standard compounds:

Production items FDA-cord / profile

- in silicone 25-30-40-50-60-79-80° shore; colour: white
- in silicone HVCR 75 red (lowest compression-set)
- in VulcOring FDA : NBR 75, EPDM 75, Viton® 75; colour: black



3. Rubber cords

3.2. Polyurethane & Polyester cords for the drive and conveyor engineering

ERIKS has been working on the production of highly valueable thermoplastic weldable plastic belts on the basis of polyurethane and polyester for the drive and conveyor engineering.


PUR 80A, colour nature

Material characteristics:

- weldable piece belts
- high tractability
- excellent wear and abrasion resistance
- resistance and insensitivity to oils, greases, dirt and most chemicals
- temperature resistance between
 -30°C and +80°C
- high resilience, low permanent stretching
- high static coefficient of friction and consequently good nonskid ability even during load variation
- silent and damped running, optimum adaptability
- drive and deviation via belt head possible
- non-staining
- Food fastness, FDA approved, physiologically perfect in accordance with USFDA 175.300 as well as para 31 Section 1 of the German Law for Food Comodities.
- Profiles are weldable between each other provided the same basic material has been used.

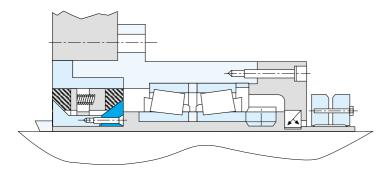
Quality nature PUR 80A

The material PUR 80A is mainly used for the food industry with direct contact with the goods. Meat, fish, fruit, vegetable, bread, cakes, pastries.

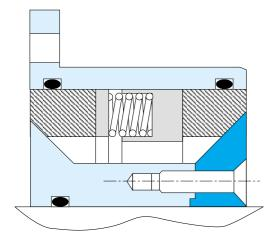


4. Oil Seals - V-Seals - ATD-Sealsystem

The ATD-sealsystem is especially designed for the food and pharma industry and is 'dead leg' free. ATD can be delivered in Ø 30 up to 500 mm for speeds up to 5 m/s. All seal elements can be delivered in FDA execution.





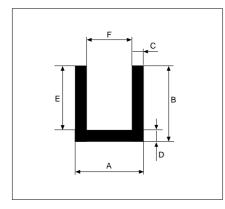


V-Seals

We produce V-seals in FDA execution in PUR, NBR, CR, silicone and FPM in all different types. We also produce a special white FDA Nitrile for the food industry.



5. Rubber profiles



Type A

Standard Quality:

714 BF transparent -FDA and BGA compliant

Minimum: 25 m. existing dies

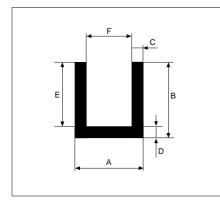
We produce different FDA compounds in our ca 4000 standard moulds. Ask for our 'Profile catalogue' and our 'Silicone catalogue'.



On the next 4 pages, you find some standard profile shapes we can produce in FDA-compounds from 20° to 80° Shore.

U-Profiles in Silicone									
art.nr.	Prof.nr.	Α	В	С	D	Ε	F	Туре	°Shore A
11050391	ST0081	3.2	7.3	1.8	1.8	5.5	0.6	Α	60
11051170	SP0660	3	4	1	1	4	1	А	60
11051181	SP0076	3	5	1	1	3	1	А	60
11050396	ST0327	4.5	17	1.5	1.5	15	1.5	А	50
11050398	ST0428	4.5	6	2	2	4	1.5	А	20
11050409	ST0742	11	18	4.7	4.7	13	1.5	Α	60
11050454	ST1684	5.5	7	2	2	5	1.5	А	60
11050507	ST2786	5.5	4	2	2	2	1.5	А	40
11051143	SP0060	7.5	20	3	3	17	1.5	А	60
11051149	SP0065	4.5	10	1.5	1.5	8.5	1.5	Α	60
11050390	ST0078		10	2	2	8	2	Α	60
11050509	ST2805	12	12	4	4	6	2	А	50
11051206	SP0345	5	10	1.5	1.5	8	2	Α	60
11051223	SP0374	8	19	3	3	16	2	А	60
11050550	ST2881	25	12	11	11	8	3	А	40
11051148	SP0640	6	12	1.5	1.5	9	3	Α	60
11051175	SP0710	5	5	1	1	4	3	Α	60
11051183	SP0780	11	15	4	4	10	3	А	60
11051195	SP0096	9	25	3	3	22	3	Α	60
11051221	SP0373	9	19.5	3	3	17	3	Α	50
11050395	ST0313	7	6	1.8	1.8	4	3.5	А	60
11050503	ST2435	7.5	20	2	2	18	3.5	Α	60
11050393	ST0170	8	13	2	2	11	4	А	60
11050405	ST0629	10	17	3	3	14	4	А	60
11050439	ST1596	11	11	3.5	3.5	7.5	4	Α	60
11051145	SP0610	10	20	3	3	17	4	Α	60
11051147	SP0630	8	12	2	2	10	4	Α	60
11051196	SP0920	13	25	3	6	22	4	A	60
11051197	SP0930	18	8	7	7	5	4	A	60
11050404	ST0564	6.9	12	1.4	1.4	10.6	4.1	A	60
11050397	ST0395	8	8	1.5	1.5	6.5	5	A	60
11050437	ST1029	11	25	3	3	15	5	A	60
11050505	ST2543	13	22	4	4	18	5	A	60
11051146	SP0620	11	15	3	3	10	5	A	60
11051171	SP0670	9	12	2	2	10	5	A	60
11051173	SP0690	11	13	3	3	10	5	A	60
11051180	SP0750	10	12.5	2.5	2.5	10	5	A	60
11051205	SP0344	8	9	1.5	1.5	7.5	5	A	60
11051207	SP0348	11	20	3	3	17	5	A	60
11051208	SP0354	15	30	5	5	20	5	A	60
11050392	ST0139	10	10	2	2	8	5.5	A	60
11050394	ST0306	7.5	7	1.5	1.5	5.5	5.5	A	60
11050431	ST0908	12.5	15.5	3.2	3.2	11	6	A	30
11050453	ST1656	12	15	3	3	11	6	A	70
11050457	ST1912	11	16	2.5	2.5	13.5	6	A	60
11050557	ST3305	10	11	2	2	9	6	A	40
11051201	SP0342	12	20	3	3	17	6	A	50
11050552	ST2957	32	20	12.5	12.5	15	7	A	70
11051179	SP0740	16	16	4.5	4.5	11	7	A	60
11051182	SP0770	11	25	2	2	23	7	A	60
11051210	SP0367	25	20	9	9	8.5	7	A	60

5. Rubber profiles

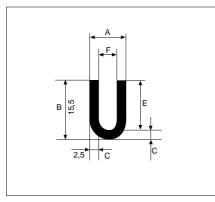




Standard Quality: 714 BF transparent -

FDA and BGA compliant

Minimum: 25 m. existing dies



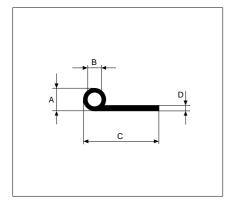
Туре В



art.nr.	Prof.nr.	Α	В	С	D	Ε	F	Туре	°Shore A
11050451	ST1655	14	20	3	3	10	8	A	70
11051203	SP0343	11	8	1.5	1.5	6.5	8	Α	60
11050399	ST0456	18	12	4	4	8	10	Α	30
11050407	ST0711	14	17	2	2	13	10	Α	60
11050455	ST1862	20	17.5	5	5	14.5	10	Α	50
11051174	SP0700	17	16	3.5	3.5	10	10	Α	60
11051176	SP0720	16	13	3	3	10	10	Α	60
11051198	SP0340	18	28	4	4	24	10	Α	70
11050400	ST0457	23	12	4	4	8	15	A	30
11050502	ST2275	25	45	5	5	40	15	A	70
11050438	ST1343	20	40	2	2	37	16	A	70
11050456	ST1863	30	21	7	7	18	16	A	60
11050436	ST1005	25	23	4	4	18	17	A	60
11050458	ST2195	26	28	4	4	20	18	A	60
11050438	SP0680	20	18	4	4	14	19	A	60
11051172	SP0730	27.5	17	4	4	14	19.5	A	60
	ST0698	35	30	4 5	4 5	25	25		
11050406								A	70
11050402	ST0522	31	17	2.5	2.5	14.5	26	A	60
11050504	ST2454	44	15	3	3	12	38	A	60
11050222	CT0701	-	7	2	2	4	1	D	(0
11050322	ST0781	5	7	2	2	4	1	B	60
11050370	ST2976	3	8	1	1	7	1	B	70
11051184	SP0800	3	6	1	1	3	1	B	60
11051185	SP0810	3	10	1	1	9	1	B	60
11051187	SP0840	8	12	3.5	3.5	9	1	B	60
11051191	SP0870	8	12	2.5	2.5	9	1	В	60
11050329	ST1952	3.3	9	1.1	1.1	8	1.1	В	70
11050379	ST3447	5	15	1.6	1.6	13.3	1.5	В	60
11051190	SP0860	4.5	15	1.5	1.5	13.5	1.5	В	60
11050208	ST0155	7	15,5	2,5	2,5	12	2	В	50
11050320	ST0304	5	10	1.5	1.5	8.5	2	В	60
11050326	ST1580	5	15	1.5	1.5	13	2	В	20
11050363	ST2119	5	14	1.5	1.5	12	2	В	30
11051186	SP0820	6	12	2	2	10	2	В	60
11051189	SP0850	6	25	2	2	23	2	В	60
11051192	SP0880	6	12	2	2	10	2	В	60
11051193	SP0890	4	8	1	1	5.5	2	В	60
11050372	ST3207	7.5	13	2.5	2.5	10.5	2.5	В	60
11050204	ST0038	11	15	4	4	10	3	В	50
11050366	ST2165	6	16	1.5	1.5	13	3	В	60
11050373	ST3230	6	10	1.5	1.5	7	3	В	30
11050377	ST3310	6	14	1.5	1.5	12.5	3	В	60
11050209	ST0237	10	18	3	3	15	4	В	50
11050368	ST2166	7	16	1.5	1.5	14	4	В	60
11050369	ST2335	9	16.5	2.5	2.5	13	4	В	60
11050375	ST3309	7	14	1.5	1.5	12.5	4	B	60
11050325	ST0946	, 11	20	3	3	17	5	B	60
11050360	ST1958	13	20	3	3	16	7	B	30
11050324	ST0787	12	22	2	2	20	8	B	70
11000024			22	2	2	19	8	B	
11050361	ST2029	12				19	R R	E E	60

U-Profiles in Silicone

5. Rubber profiles



Standard Quality:

714 BF transparent -FDA and BGA compliant

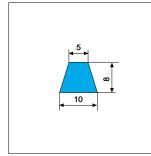
Minimum: 25 m. existing dies



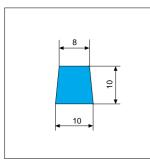
		Welti	ng section	IS		
art.nr.	Prof.nr.	А	В	С	D	°Shore A
11050674	ST0407	3.5	2	9.5	1.5	40
11050672	ST0385	4	2	10	2	40
11050842	ST1309	4	2	26	2	50
11050875	ST2477	6	2	20	2	60
11050681	ST0489	7	5	22	1	30
11050877	ST2733	7	5	27	1	60
11050676	ST0419	7.9	6.3	19	0.8	50
11050632	ST0097	8	4	24	2	60
11050638	ST0282	8	6	16	1.3	50
11050818	ST1139	8	6	20	1	60
11050865	ST1714	8	6	20	1	50
11050589	ST0023	9	7	21	1	60
11050811	ST0818	9	6	26	2	60
11050871	ST1996	9.5	6.5	35	1.5	60
11050631	ST0091	10	7	25	1.5	60
11050634	ST0141	10	6.4	24	2	60
11050770	ST0760	10	8	35	1	60
11050817	ST1088	10	5	25	1.5	50
11050870	ST1820	10	6	35	2	60
11050879	ST3042	10.5	3	31	3.5	60
11050683	ST0681	11	5	30	4.5	50
11050779	ST0768	11	3	30	2.5	60
11050816	ST0934	11	7.8	23	2	60
11050878	ST2836	11	4	23	2.5	60
11050814	ST0854	12	8	23	1.3	60
11050848	ST1366	12	8	22	2	60
11050913	ST3137	12	9	22	4	60
11050840	ST1237	12.5	7.5	35	0.5	50
11050682	ST0550	13	11	30	2	50
11050685	ST0713	13	7	32.5	3.5	40
11050835	ST1187	13	10	21.5	2.5	50
11050600	ST0031	13	9	30	2.5	60
11050600	ST0057	14	2	13	1	40
11050635	ST0275	14	10	36	2	60
11050637	ST0273	14	6	30	2	40
11050815	ST0201	14	8	35	2.5	60
11050602	ST0077	14.5	8.5	33	3	60
11050671	ST0077 ST0311	14.5	6	30	5	40
11050813	ST0841	15	11	35	3	60
11050678	ST0481	15	7	38	5	40
			12	35		
11050688	ST0724	16			1.4 3	60
11050912	ST3068	16	7	36		40
11050687	ST0715	18	13	38	3.5	60
11050838	ST1196	18	14	42	2	60
11050874	ST2475	18	12	38	2.6	60
11050633	ST0134	19.5	14.5	39	5	60
11051227	ST0140	20	15	50	2	60
11051230	ST0151	20	12	50	3	60
11050752	ST0733	25	21	38	2	70
11051228	ST0150	27	20	55	3.5	60
11051232	ST0310	30	20	60	4	60
11051229	ST0148	40	30	75	3	60
11051232	ST0149	40	24	100	8	60
11050873	ST2262	40	30	67	5	70



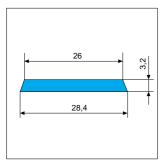
Profiles to drawing



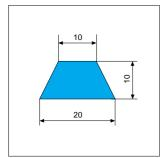
Art. n°: 11051585 SP 0001 - 60° Shore



Art. n°: 11051621 SP 0005 - 60° Shore

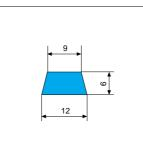


Art. n°: 11051625 SP 0009 - 60° Shore

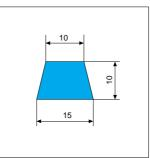


Art. n°: 11051651 SP 0015 - 60° Shore

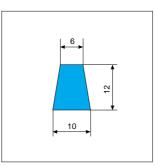
In different colours and qualities Minimum: 25 m. - existing dies



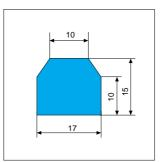
Art. n°: 11051587 SP 0002 - 60° Shore



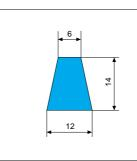
Art. n°: 11051622 SP 0006 - 60° Shore



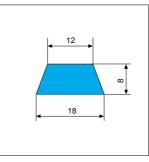
Art. n°: 11051627 SP 0011 - 60° Shore



Art. n°: 11051652 SP 0040 - 60° Shore

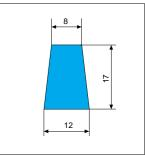


Art. n°: 11051588 SP 0003 - 60° Shore

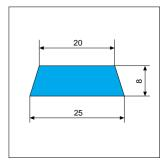


Art. n°: 11051623 SP 0007 - 40° Shore

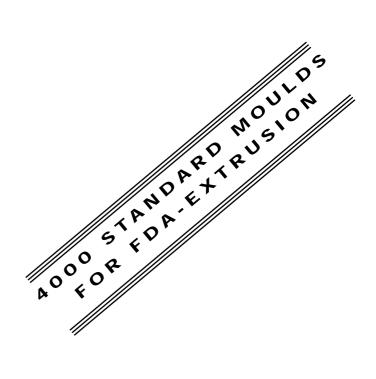




Art. n°: 11051590 SP 0004 - 60° Shore



Art. n°: 11051624 SP 0008 - 40° Shore





6. Rubber moulded parts

Eriks is able to produce moulded parts in various FDA compounds (NBR, EPDM, CR, HNBR, PUR, Viton®, silicone) in different hardnesses from 40 to 90° shore.



Tolerances DIN ISO 3302-1 Silicone moulded pa	rts
---	-----

diame	eter (mm)	tol. class	tol. class	tol. class	tol. class
		M1 (± mm)	M2 (± mm)	M3 (± mm)	M4 (± mm)
0	à 4.0	0.10	0.15	0.40	0.50
4.0	à 6.3	0.12	0.20	0.40	0.50
6.3	à 10	0.15	0.20	0.50	0.70
10	à 16	0.20	0.25	0.60	0.80
16	à 25	0.20	0.35	0.80	1.00
25	à 40	0.25	0.40	1.00	1.30
40	à 63	0.35	0.50	1.30	1.60
63	à100	0.40	0.70	1.60	2.0
100	à160	0.50	0.80	2.0	2.5
160	à-	0.4%	0.7%	1.3%	1.5%

Our standard moulded parts are produced according to tolerance class M2.

Eriks produces products to your drawings in all above mentioned qualities. We use the ISO-tolerances.

We produce small quantities by compression-moulding as well as large quantities, using the LSR-method.

Note:

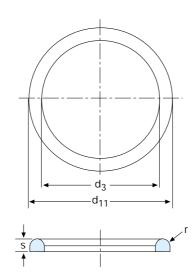
We are willing to make a study with your engineering-departement. Ask our documentation 'standard moulded parts'.



6. Rubber moulded parts

Rings to DIN 11851

NW	d3	d ₁₁	r	S
10	12	20	2,3	4,5
15	18	26	2,3	4,5
20	23	33	2,8	4,5
25	30	40	2,8	5
32	36	46	2,8	5
40	42	52	2,8	5
50	54	64	2,8	5
65	71	81	2,8	5
3 ¹¹	78	88	2,8	5
80	85	95	2,8	5
90	94	104	2,8	5
100	104	114	2,8	6
125	130	142	3,5	7
150	155	167	3,5	7





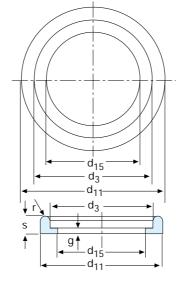
Note:

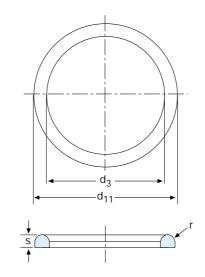
These rings are delivered in EPDM black, HNBR black, NBR blue, Viton® black, Silicone transparent, Eriflon PTFE white. All are FDA compliant.

Rings with internal centering ring

NW	d3	d ₁₁	d ₁₅	g	S	r
10	12	20	10.5	1,5	5	2,3
15	18	26	16.5	1,5	5	2,3
20	23	33	20.5	1,5	5	2,8
25	30	40	26.5	2	6	2,8
32	36	46	32.5	2	6	2,8
40	42	52	38.5	2	6	2,8
50	54	64	50.5	2	6	2,8
65	71	81	66.5	2	6	2,8
80	85	95	81.5	2	6	2,8
100	104	114	100.5	2	6	2,8
125	130	142	125	2	7	3,5
150	155	167	150	2	7	3,5

	Rings							
NW	d3	d ₁₁	r	S				
25	30	40	2,8	8				
32	36	46	2,8	8				
40	42	52	2,8	8				
50	54	64	2,8	8				
65	71	81	2,8	6,5				
65	71	81	2,8	8				
80	85	95	2,8	6,5				
80	85	95	2,8	8				
100	104	114	2,8	8				





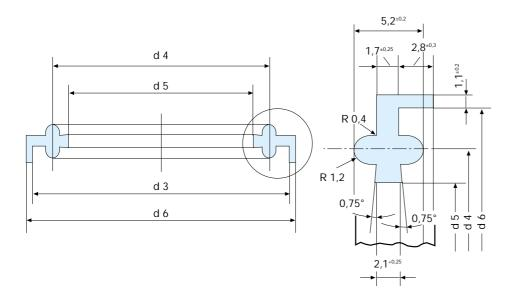




7. Triclover Gaskets / Clamp Gaskets

- 7.1. Summary Materials for Triclover gaskets
- 7.2. Triclover gasket Dimensional List
- 7.3. Certification of Imperial Dimensions
- 7.4. Platinum Cured Silicone Triclover Gaskets
- 7.5. Torque-Rite® for Perfect Surface Gasket Systems
- 7.6. TEF-STEEL: The next generation Triclover gasket
- 7.7. Criti Clean Pack
- 7.8. Screen Gaskets







7.1. Summary Materials for Triclover gaskets

Tef-Steel[®] is the material of choice if the application involves wide temperature variations, exceptional chemical resistance (such as hydrocarbons, ethanol, ketones, etc.). Outstanding service life.

Teflon[®] (PTFE) is the material of choice except if the application requires wide temperature variations (leakage will develop).

Silicone (platinum) is the third choice due to wide temperature compatibility range and resistance to chemicals.

Viton[®] is the fourth choice, however, service life must be considered and monitored.

EPDM is the fifth choice in most applications due to temperature limitations.

Buna-N is the sixth choice in most applications due to temperature limitations and ** does not pass U.S. Pharmacopoeia class VI-XXII Certification and Cytotoxicity.

This table indicates general preferences. Unique applications may require further considerations and analysis. When selecting gasket materials it is important to consider many factors: resistance to heat, resistance to SIP, resistance to chemicals like: hydrocarbons, ethanol, ketones, etc, tear strength and flexibility. The service life of a material depends on the application. Many of the materials are acceptable if the expected service life is very short in duration, however, in extended exposure situations the material can degrade quickly rendering it ineffective or less desirable overall.

This analysis was intended for sanitary gasket applications specifically. Sanitary gasket applications are inherently static and can be dynamic. When different performance attributes are a consideration in dynamic applications, Tef-Steel[®] may be the material of choice.

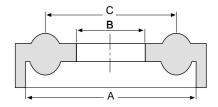
Gasket	Contin.	Inter-	Pure	Pure	Process	Process	Process	Colour	Comments
Туре	Stream	mittent	Water	Water	Fluids	Fluids	Fluids		
		Steam	Ambient	Hot	Ambient	Hot	Variable		
							< 0°C		
							> 100°C		
Tef-Steel [®]	1	1	1	1	1	1	1	Bronze *	Maintains seal with wide temperature variations
Teflon®	1	1	1	1	1	1	3	White *	Wide temperature variations may cause leakage
Silicone (platinum)	2	2	2	2	2	2	1	Translu- cent *	Very flexible low temperature
Viton®	0	3	3	3	3	3	2	Black or white	Degrades quickly in steam applications
EPDM	0	4	4	4	4	4	4	Black or white	Low pressure steam only
Buna-N	0	0	5	5	5	5	5	Black or white	Not recommended for strong acids and ozone

Triclover reference summary

®Tef-Steel is a registered trademark of Rubber Fab Mold & Gasket ®Teflon is a registered trademark of E.I. Dupont

®Viton is a registered trademark of E.I. Dupont

7.2. Triclover Gaskets Dimensional List



DIN	ISO/BS	Imperial ***		Diameter							
		Standard	Sch 5	Flange(A)	Groove	Inside	Flange(A)	Groove	Inside		
					diam.(C)	diam. (B)		diam.(C)	diam. (B		
					(mm)	1		(inch)			
10 (x)				34,00	27,50	10,2	1,34	1,08	0,40		
15 (x)				34,00	27,50	16,2	1,34	1,08	0,64		
20 (x)				34,00	27,50	20,2	1,34	1,08	0,80		
		1″		50,50	43,50	22,9	1,99	1,71	0,90		
	1″ (x)			50,50	43,50	23,10	1,99	1,71	0,91		
25 (x)				50,50	43,50	26,2	1,99	1,71	1,03		
32 (x)				50,50	43,50	32,2	1,99	1,71	1,27		
	1 1/2″ (x)			50,50	43,50	35,3	1,99	1,71	1,39		
		1 1/2″		50,50	43,50	35,6	1,99	1,71	1,40		
40 (x)				50,50	43,50	38,2	1,99	1,71	1,50		
			1 1/2″	64,00	56,50	45,2	2,52	2,22	1,78		
	2″ (x)			64,00	56,50	48	2,52	2,22	1,89		
		2″		64,00	56,50	48,0	2,52	2,22	1,89		
50 (x)				64,00	56,50	50,2	2,52	2,22	1,98		
			2″	77,70	70,50	57,3	3,06	2,78	2,26		
		2 1/2"		77,70	70,50	60,2	3,06	2,78	2,37		
	2 1/2" (x)			77,70	70,50	60,7	3,06	2,78	2,39		
65 (x)				91,00	83,50	66,2	3,58	3,29	2,61		
			2 1/2″	91,00	83,50	69	3,58	3,29	2,72		
	3″ (x)			91,00	83,50	73,2	3,58	3,29	2,88		
		3″		91,30	83,50	73,3	3,59	3,29	2,89		
			3″	104,80	97,00	84,9	4,13	3,82	3,34		
30 (x)				106,00	97,00	81,2	4,17	3,82	3,20		
	4″ (x)			119,00	110,00	97,8	4,69	4,33	3,85		
		4″		119,00	110,00	97,8	4,69	4,33	3,85		
100 (x)				119,00	110,00	100,2	4,69	4,33	3,94		
115				130,00	122,40	110,5	5,12	4,82	4,35		
		4 1/2″		130,00	122,40	110,5	5,12	4,82	4,35		
			4″	130,20	122,40	110,3	5,12	4,82	4,34		
		5″		144,70	134,00	121,8	5,70	5,28	4,80		
l 25 (x)				155,00	146,0	125,2	6,10	5,74	4,93		
	5 1/2″			155,00	146,0	135,9	6,10	5,74	5,35		
		6″		167,10	157,00	147,2	6,58	6,18	5,80		
			6″	182,80	174,30	163,1	7,20	6,86	6,42		
150 (x)				183,00	174,30	150,2	7,20	6,86	5,91		
	6 5/8″			183,00	174,30	163,3	7,20	6,86	6,43		
		8″		218,00	207,00	198	8,58	8,15	7,80		
200 (x)				233,50	225,00	200,2	9,19	8,86	7,88		
	8 5/8″			233,50	225,00	214,1	9,19	8,86	8,43		
			8″	233,60	225,00	213,9	9,20	8,86	8,42		
		10″		267,20	258,00	246,5	10,52	10,16	9,70		
			10″	287,50	278,70	266,7	11,32	10,97	10,50		
		12″		319,00	308,00	298	12,56	12,13	11,73		
			12″	338,50	329,00	315,8	13,33	12,95	12,43		

(X)= Standard items in different compounds *** = see next pages for more information on imperial dimensions

7.3. Certification of Imperial Dimensions

Triclover gasket material guidelines for imperial dimensions

This information has been carefully prepared to help in selecting the correct elastomer or perfluorocarbon utilized in high purity sanitary hygenic seals where critical pure water, process fluids (both ambient and hot), and SIP environment exist. The intention is to consider the different uses, applications and conditions to determine the most favorable gasket material for each application. The following criteria is used in determining correct sanitary gasket materials.

- USP Pharmacopoeia Class VI-XXII Certification
- Cytotoxicity Criteria
- CFR Title 21 Section 177.1550
- CFR Title 21 Section 177.2600
- Traceability: Lot and Batch
- Certification: Lot and Batch
- ASME-BPE Standards
- USD Standards
- 3-A Sanitary Standards
- Current Good Manufacturing Practices (CGMP)
- Manufacturer data and specifications
- Consultation with various pharmaceutical users

The gasket materials considered are Tef-Steel® (Teflon/Stainless Steel), Teflon® (PTFE), Silicone (platinum), Viton®, EPDM and Buna-N.

The 3 main goals are:

- To protect products from contamination, spalling, particulates and TOCs resulting from the use of improper sanitary gasket material.
- To protect facilities from unnecessary downtime associated with sanitary gasket failure and replacement from use of improper gasket material.
- To provide a standard of consistency of sanitary gaskets selection between multiple facilities.

Most decisions driving gasket type selection are based on chemistry, temperature, exposure limits, USP, FDA qualifications, and curing methods.

7.4. Platinum Cured Silicone Triclover gaskets

A quality overview

Rubber Fab Purity: The complete Platinum Cured Silicone Program.

High purity platinum cured silicone gaskets are the ideal choice for use in production facilities of fine pharmaceutical, biotechnology, high -purity water, injectables, food and beverage products. Rubber Fab's platinum cured silicone gasket withstands temperature extremes, radiation, corona, ozone exposure*, moisture and steam. Due to its smooth finish, platinum cured silicone resists product adhesion. These odorless, tasteless, nontoxic gaskets maintain product integrity and can be autoclaved, irradiated and gas sterilized. And because there is no Benzoic Acid residue, rubber Fab's Platinum cured silicone gaskets provide you with the ultimate, high pure, contact surface.

The choice is clear

- Eliminates particulates
- Non-pyrogenic
- No pigmentation
- · No plasticizers
- No Benzoic Acid
- Non-toxic
- High/low temperature range: -100°F to 450°F
- S.I.P. up to 30 psi at 123°C
- · No reversion
- Smooth bore
- · Non leaching
- Odorless
- Tasteless
- Superior tear resistance

Meets High Pharmaceutical Standards

- USDA Pharmacopoeia Class VI-XXII Certification
- · Cytotoxicity Criteria
- CFR Title 21 Section 177.2600
- Traceability: Lot and Batch
- Certification: Lot and Batch
- ASME-BPE Standards
- USD Standards
- 3-A Sanitary Standards
- Current Good Manufacturing Practices (CGMP)

The platinum Cured Silicone Gasket

When considering silicone gaskets, platinum cured is the most favorable. The method curing has an effect on the amount and type of extractables silicone will emit. Platinum curing minimizes these reactions with the respective process fluids. All gaskets are post cured and will not cause cell mutation or growth retardation, maintains and upholds ultra-pure water and CGMP process fluid standards. What you put in, you get out.

Platinum Equals Absolute Purity

When compared with Peroxide Cured silicone Gaskets, platinum Cured is clearly the superior choice. Peroxide curing will always have residuals from the curing additive. Its conversion, Benzoic Acid, will result in an unwanted surface condition causing product conatmination. Platinum curing eliminates this problem.

Superior Tear Resistance

Rubber Fab manufactures all Platinum Silicone Gaskets from milled gum silicone. When compared to LIM (liquid injection molding) silicone, milled gum silicone gaskets have superior resistance to tearing and deformation.

Complete Choice in Platinum Cured Silicone Gaskets and Products

Rubber Fab Mold & Gasket's Platinum Cured Silicone Gaskets are available in all gasket designs and colors. They are interchangeable with standard sanitary clamp gaskets and work with Rubber Fab's Torque-Rite (see next page). Additional product lines are also available including Smart Gaskets, platinum cured silicone sheets, O-rings and platinum cured silicone tubing.

7.5. Torque-Rite for Perfect Surface Gasket System

Torque-Rite

Presenting Rubber Fab's Perfect Surface Gasket System

The perfect union of Torque-Rite and the Perfect Surface Gasket: Torque-Rite allows you to control compression and expansion while maintaining constant inch/pounds force assuring a Perfect Surface ID when used with a Perfect Surface Gasket. Torque-Rite eliminates the problems associated with over- or under-tightening a gasket which can lead to an unsanitary system.

Compression control is easy

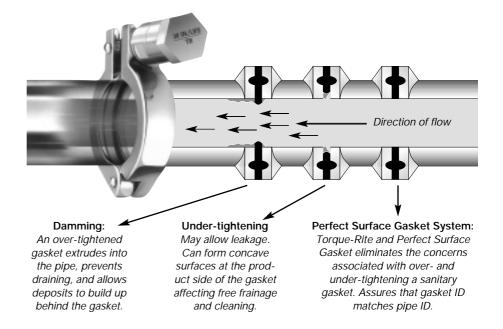
when tightened, the Torque-rite's selflimiting internal mechanism will make an audible 'click' signaling the user they have reached proper inch/pounds force. If further tightening is attempted, there will be more 'clicks' but no additional application of force on the gasket (if emergency conditions arise, the Torque-Rite has a built-in manual override feature).

Problems with over-tightening or under-tightening a gasket

Over-tightening can tear or damage a gasket and can also cause a damming effect inside the pipeline. A torn or extruded gasket can hold soil and bacteria. Under-tightening leaves an undesirable concave area at the gasket allowing soil and bacteria to become entrapped. Both conditions should be avoided in a sanitary system.

Maintaining a 'Perfect Surface' Sanitary System

By maintaining a constant force on a perfect Surface Gasket with the Torque-Rite, gasket ID is maintained lowering bacteria count and enhancing product integrity. a perfect Surface sanitary system is assured.

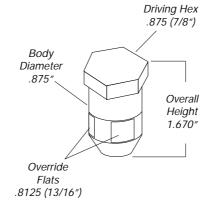


The perfect Surface Gasket System

Torque-Rite Perfect Surface Gasket Compression Control Expansion Control

7.5. Torque-Rite for perfect surface gasket system

Torque-Rite Specifications



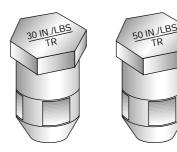
Perfect Surface Gasket Benefits:

- Lower bacteria counts
- Maintains/enhances product integrity
- · Assures that gasket ID matches pipe ID
- Passes US Pharmacopoeia class VI-XXII certification
- Passes cytotoxicity criteria
- Complies with title 21 CFR 177.2600
- Complies with USDA and 3-A sanitary standards
- Conforms to CGMP (Current good Manufacturing Practices)

Torque-Rite Features

- An audible 'click' indicating correct inch/pounds force
- Maintains constant 30 or 50 inch/pounds force
- Manual override feature
- Retrofits all sanitary clamps, mini through 6"
- Works in rupture disk applications
- Works with all Smart Gasket[™] products including spore trap, thermocoupler and sampler
- No torque wrench or special training required
- User friendly

Torque-Rite is avalable in two models:



Model TR30 Perfect Surface Gasket Material: Buna Silicone Viton[®] EPDM Criti-flex Model TR50 Perfect Surface Gasket Material: Teflon® Tef-Steel® Teflon® Envelope

7.6. TEF-Steel*: The next generation Triclover gasket

Presenting TEF-Steel[®]: the S.I.P.* Leak Proof Solution

There's a new standard in S.I.P. gasket stability and longevity. With a unique 50/50 blend of non-pigmented PTFE/316L passivated staness steel and Teflon, TEF-Steel[®] is one tough gasket.

Tough under S.I.P. conditions

- Superior creep resistance
- Minimal thermal expansion
- Excellent chemical resistance
- No pigmentation
- passivated to eliminate rouging
- Stops leaks when torqued correctly (50 in.lbs.**)
- No gasket extrusion into the sanitary tube I.D.
- No obstruction of flow
- Non-stick surfaces
- Excellent expansion and contraction stability
- Maintains sealing stability in ΔT processes
- I.D. Pharmaceutical finish

Meets High Pharmaceutical Standards

- USDA Pharmacopoeia Class VI-XXII Certification
- Cytotoxicity Criteria
- CFR Title 21 Section 177.1550
- USD and 3-A Sanitary Standards
- Current Good Manufacturing Practices (CGMP)
- ASME-BPE Standards

* = Steam In Place

** = Torque-Rite Model TR50

TEF-Steel®: the next generation gasket

TEF-Steel easily outperforms standard solid PTFE and PTFE envelope gaskets under even teh most demanding S.I.P. pharmaceutical applications. In fact, TEF-Steel lasts at least five times longer in most applications!

Prevents System Downtime

The unparalleled strength of TEF-Steel eliminates maintenance needs and helps prevent system downtime by eliminating cold flow creep. This makes TEF-Steel ideal for sanitary steam pipe connections in both extreme cold (down to -20°F) and hot conditions (up to 450°F). TEF-Steel gaskets are avalable in a variety of sanitary standard sizes - from 1/2" to 12" diameter - to service virtually any S.I.P. application. Plus, TEF-Steel works with the Torque-Rite[®] perfect Surface Gasket System. This eliminates the potential for bacterial entrapment problems caused by over-tightening or under-tightening gaskets.

The Exclusive Properties of TEF-STEEL

Property	ASTM Method	Value
Specific Gravity	D792	3.45
Tensile Strength	D4894	1928psi
Elongation at Break	D4894	270%
Compressive Stress at 1%	D695	832
Compressive Stress at 5%	D695	2590
Compressive Modulus	D695	84200
Hardness	D2240	68
Temperature Low	Continuous	-20°F
Temperature High	Continuous	450°F



7.7. Criti Clean Pack

Rubberfab will work with you to develop and supply custom gasket packages and to provide you with exactly the assortment of gaskets needed for equipment setup or maintenance changeouts. Convenient and economical custom kits and packaging are another way our company is committed to customer satisfaction. Rubberfab gaskets are WFI cleaned and dried utilizing filtered nitrogen in a Class 100 clean room. Our ready-touse Criti Clean gasket kit is packaged in a see-through 'Vis-U-All II' pack equipped with temperature indicator dots that show completed sterilization when steam or gas sterilized.

The Criti Clean Pack is available in a package of 1, 6, 12 or 24 gaskets and can be custom assembled in a kit conforming to your specific changeout requirements.



7.8. Screen gaskets

Fluid Conditioning Gaskets

Rubber Fab's Sanitary Fluid Conditioning Gaskets are designed to be interchangeable with standard sanitary clamp gaskets.

Metallic Screens

- 304, 316 or 316L stainless steel
- Hastelloy
- Stainless Steel perforated

Non-Metallic Screens

- Polypropylene
- Teflon
- Mesh selection limited
- Removable insert gasket holder only

Available meshes

For in stock product, please see the Rubber Fluid Conditioning Reference Chart on page 39.

Available sizes

- Mini. 1/2", 3/4"
- 1", 1 1/2", 2", 2 1/2", 3", 4" sanitary screen gaskets

Applications

- Prefiltration for critical membrane filters
- Coalescence of water vapor from process exhaust lines
- Liquid gassing or degassing
- Large particulate removal before fill and finish
- Turbulence generation for enhanced mass or heat transfer
- Protection for pump, check valves and other components
- particulate removal in sterile filling operations
- Sparging
- · Chromatography purification

Meets High Pharmaceutical Standards

- USDA Pharmacopoeia Class VI-XXII Certification
- Cytotoxicity Criteria
- Title 21 CFR 177.2600
- USDA and 3-A Sanitary Standards
- Current Good Manufacturing Practices (CGMP)
- ASME-BPE Standards

Rubber Fab Mold & Gasket's Fluid Conditioning Program

Rubber Fab once again offers a gasket program for your consideration and employment. For the first time, you can choose the USP Class VI elastomer of your choice and in a variety of mesh sizes, 20 micron through 4 mesh, which are all normally available for shipment on the day of order. We hope after you have reviewed the Rubber Fab Mold & Gasket Fluid Conditioning Program, you will once again discover the Rubber Fab difference.

Materials Available


Rubber Fab manufactures fluid conditioning gaskets in the following elastomers:

- Viton[®]
- EPDM
- Platinum Silicone
- Buna-N*
- Teflon[®] (fluoropolymer)


Also Available

- Perforated fluid conditioning gaskets. Size range: 1" - 6".
- Complete elastomer selection
- Removable sanitary gasket holders available for all discs
- Screen disc inserts
- · Perforated disk inserts
- Orifice plate inserts


(*) Buna-N does not pass USDA Pharmacopoeia Class VI-XXII Certification and Cytotoxicity.



Perforated fluid conditioning gaskets



Removable disc inserts and holders sold separately



Removable disc inserts and holders sold separately

7.8. Screen gaskets

Range of particulate Elimination

Gluid conditioning gaskets provide for the most comprehensive range of stainless steel mesh and filter cloth which provide for particulate elimination to protect fill and finish sterile products. As illustrated, you can see demonstrated a progressive particulate elimination utilizing 10, 20, 40, 60 and 100 mesh screens. We provide when requested, 20 micron screen and cloth construction.

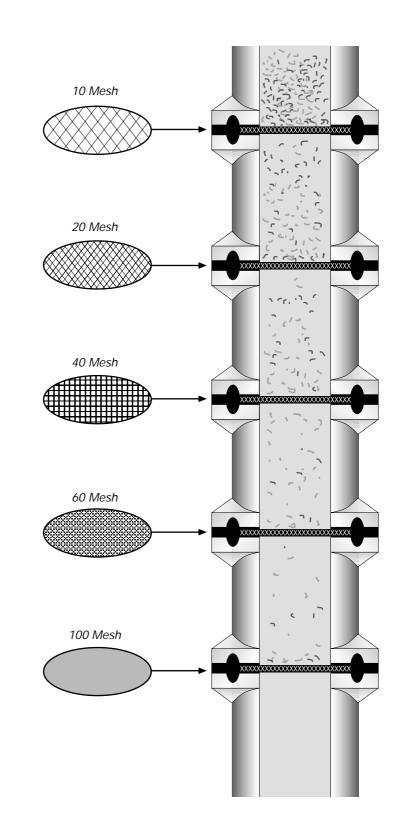
We are also able to provide gaskets which will allow you to remove your screen disc, accept an orifice plate disc or membrane of choice, providing the membrane thickness does not exceed .032 inches.

Sock designs are also available. Sock designs are inserted into the ID of your stainless steel tubing and provide filt-ration for a greater soil burden.

Please do not hesitate to contact us regarding your special needs and thoughts as it pertains to your fluid conditioning program.

Photography presented here is actual size pertaining to 10, 20, 40, 60 and 100 mesh sizes. For full product availability, refer to the Fluid Conditioning Reference Chart on the next page. Screen construction is Dutch Twill weave for maximum strength and minimum pressure drop. Perforated 1/32 gaskets are also available.

If elimination of particulates are critical to the CGMP in your injectable filled product, chromatography, columns, upstream particulate removal, downstream, filtration, as a reassurance, consider Rubber Fab Mold & Gasket Fluid Conditioning Technology.





7.8. Screen gaskets

			ditioning Referer			
Approximate		Square			Filter	
Retention	Opening	Mesh	Wire	Cloth	Mesh	Cloth
Microns	(inches)	(wires/inch)	Diameter	Thickness		Thickness
5156	0.2030	4 x 4	0.047	0.094	-	-
3340	0.110	6 x 6*	0.035	0.056	-	-
2464	0.0970	8 x 8	0.028	0.056	-	-
1905	0.0750	10 x 10*	0.025	0.050	-	-
1532	0.0603	12 x 12*	0.023	0.048	-	-
1306	0.0514	14 x 14	0.020	0.040	-	-
1130	0.0445	16 x 18	0.018	0.036	-	-
1081	0.0426	18 x 18	0.013	0.026	-	-
979	0.0386	18 x 18	0.017	0.034	-	-
864	0.0340	20 x 20*	0.016	0.032	-	-
703	0.0277	24 x 24	0.014	0.028	-	-
516	0.0203	30 x 30*	0.013	0.026	-	-
381	0.0150	40 x 40*	0.010	0.020	-	-
318	0.0125	50 x50*	0.0075	0.015	-	-
233	0.0092	60 x 60*	0.0075	0.015	-	-
225	-	-	-	-	16 x 100	0.038
168	0.0065	105 x 105	0.0030	0.006	_	_
160	-	-	-	-	24 x 110	0.035
140	0.0055	80 x 80*	0.0070	0.014	-	-
140	0.0055	100 x 100*	0.0045	0.009	_	
120	-	-	-	-	30 x 160	0.023
118	0.0046	120 x 120	0.0037	0.007	50 × 100	0.025
110	0.0043	120 x 120	0.0040	0.008	_	
103	0.0043	150 x 150*	0.0040	0.005	-	-
96	0.0041	130 x 130	0.0020	0.005	20 x 200	0.0325
93	0.0037	- 150 x 150*	0.0030	0.006	20 X 200	0.0325
90	0.0037	100 x 100	0.0030	0.000	-	-
85	-	-	-	-	20 x 250	0.026
				-	40 x 200	0.018
83 80	0.0033	180 x 180	0.0023	0.005	-	-
	-	-	-	-	120 x 160	0.011
75	-	-	-	-	30 x 250	0.028
74	0.0029	200 x 200*	0.0021	0.004	-	-
70	-	-	-	-	120 x 180	0.011
69	0.0027	200 x 200*	0.0023	0.005	-	-
65	-	-	-	-	120 x 200	0.011
61	0.0024	250 x 250	0.0016	0.003	-	-
60	-	-	-	-	28 x 500	0.016
50	-	-	-	-	120 x 330	0.010
43	0.0017	325 x 325	0.0014	0.003	-	-
40	-	-	-	-	120 x 400	0.010
35	-	-	-	-	120 x 500	0.010
30	-	-	-	-	80 x 700	0.010
30	-	-	-	-	120 x 800	0.009
25	-	-	-	-	20 x 350	0.022
25	-	-	-	-	200 x 600	0.006
21	-	-	-	-	200 x 830	0.006
10	-	-	-	-	200 x 1150	0.006

* = Stock items in stainless steel 316.

Also available: Hasteloy, Membrane Inserts, and Teflon Screen (limited mesh for removable gasket holders only).



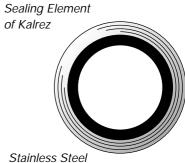
8. Kalrez® sanitary seals

Kalrez[®] parts made from compounds 6221 and 6230 meet the extractive requirements of 21CFR177.2600(E) and may be used for repeated use in compliance with the Food, Drug and Cosmetics Act and all applicable food additive regulations. Kalrez[®] parts made from compounds 6221 and 6230 have been tested in accordance with the United States Pharmacopeia Class VI (USP Class VI) testing protocol.

Testing using the protocols cited above was performed by an external testing facility in compliance with 21 CFR, Part 58 Good Laboratory Practice for Nonclinical Laboratory Studies.

6221 and 6230 offer excellent steam cycling resistance and reduce extractables from sealing materials to trace levels.





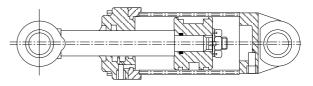
Stainless Steel Retaining Ring

New development from

DuPont-Dow Elastomers in 2002!

9. Hydraulic & pneumatic seals / wipers

On our Master-CAM-machine, we produce any shape of hydraulic seal to your application. Standard FDA material is Erthane G-FDA, a urethane-based seal.



POLYURETHANE U 203 FDA

- Material type : Prepolymer based on glycols and MDI
- : Water and oil-based foodstuff Application
- Temperature range : Up to +80°C in water continious use/oils 100°C cont. use

PHYSICAL PROPERTIES:		
Test method	Norm	Test-results
Hardness	DIN 53505	95 +-2° Shore A
Tensile strength at break	DIN 53504	+40 MPa
Elongation at break	DIN 53504	460%
Specific weight		1.15
Compression set	DIN 53517	31 %
3 weeks / 70°C		
Tear Strength	DIN 53515	135 KN/m
Abrasion Loss	DIN 53516	-35 mm ³
100% Modulus	DIN 53504	+10 MPa
Hardness at -5°C	DIN 53505	96° shore A
Hardness at +80°C	DIN 53505	93° Shore A







Chemical food stuff resistance:

Water 80°C, demineralized water, salty water, mineral and vegetable oils, peanut oil, beer, alcohols. Greases. Resists also HFA, HFB and HFC fluids.

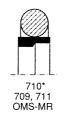
ERIFLON PTFE seals

We produce FDA compound PTFE seals with FDA O-rings on request. See different shapes.





700



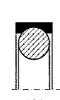
720



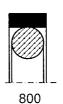
730







490







43



10. ERIFLON PTFE Lip Seals, Garlock® PS-seals, Dynalipseals

Eriflon's PTFE Lip Seal was introduced in the early 1970's. The seals were designed to bridge the gap between conventional elastomer lip seals and mechanical face seals. Hostile environments such as extreme temperatures, aggressive media, high surface speeds, high pressures, and lack of lubrication forced the designer to specify the expensive and complicated mechanical face type seals. Eriflon's PTFE Lip Seal provides the designer a significant iprovement in performance over elastomer lip seals at a much lower cost than the mechanical face seal.

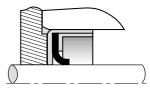
Due to our unique manufacturing capabilities we are able to quickly supply the geometry and material which best meets your requirements. This is accomplished by utilising modern computer-controlled equipment and the stocking of semi-finished components.

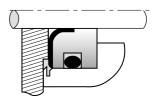
Eriflon PTFE Lip Seals solve difficult applications which are not addressed by conventional elastomer seals. We exceed the performance of elastomer lip seals in the following areas:

- Greater chemical resistance
- Lower friction
- Capable of surface speeds to +30
 meters/second
- Works to temperature extremes (-70°C to +250°C)
- Has extended seal life in dry or abrasive media
- Handles pressures to 35 bar
- Shaftspeeds up to 36 m/s

Successful Applications:

- · Hydraulic motors and pumps
- · chemical pumps
- Rotary unions
- Vacuum pumps
- Blowers
- Drilling and tapping spindles
- High-speed gearboxes
- Crankshafts of engines and compressors
- Robotics
- Pharmaceutical and food processing equipment
- Mixers
- · Chemical processing equipment
- Actuators
 - Alternators and generators
 - Encoders
- · Radar/targeting devices





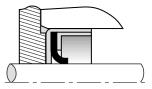


Note:

- We stock the unique Garlock® PS-Seal in ca. 100 different dimensions
- · PS-Seals are seen as the best PTFE-seals worldwide
- · PS-Seals give the best results in lifetime-tests under the most difficult circumstanses
- · Some types also have BGA-approval



10. ERIFLON PTFE Lip Seals, Garlock® PS-seals, Dynalipseals



		Element materials
Material	Name and	Application details
Code	description	
SEALING LIF	MATERIALS :	
72	Rulon® 641 Proprietary filled PTFE White colour	Meets FDA requirements. Moderate wear and heat resistance. Suitable for use on soft shafts such as 316 Stainless Steel.
F8	Gylon 3510 Special filled PTFE White colour	 Extreme wear resistant material for use in high-speed applications in dry or non-lubricating environments. Excellent material for use in water. Requires a shaft hardness of 55 HRC minimum. Gylon white complies with FDA 21CFR1550. It meets ingredient and extract requirements. The fillers are acceptable under 21CFR 177.2600 Branding ink complies with FDA 21 CFR.175.300
METAL CON	IPONENTS :	
M1	Low-carbon steel	Used for outer case, inner case and washers. Low cost. Limited corrosion resistance.
M2	Aluminium	Lightweight material used for outer case, inner case and washers. Low cost. Limited corrosion resistance.
M3	Stainless Steel 304	Used for outer case, inner case, washers and support rings. Good corrosion resistance.
M4	Stainless Steel 316	Used for outer case, inner case, washers and support rings. Good corrosion resistance.
M5	Stainless Steel 316 TI	Used for outer case, inner case, washers and support rings. 316 Stainless Steel with titanium for superior corrosion resistance.

Rulon[®] is a registered trademark of Furon Company. Ekonol[®] is a registered trademark of SOHIO Company. Ask for our technical documentation.



11. Eriseals

We have different executions. Please ask:

- Our technical 'omniseal documentation'
- FDA execution filled with silicone









Temp.: -70/+260°C Velocity: 15 m/s Helicoidal spring 200 bar Type: 230-239

Temp.: -70/+260°C Velocity: 15 m/s V-spring 450 bar Type: 220-225

Temp.: -70/+260°C Static V-spring Type: 320-323

Temp.: -70/+260°C Static V-spring Type: 348-349

FDA, filled with silicone

Omniseal 400A can be supplied with an FDA- silicone-filling.

Type RS

In this unique design the inserted stainless steel spring is totally protected by the PTFE-coating on the media side. Applications with high temperatures, defined friction forces and very elastic behaviour are characteristics for this sealing element. Even extra-pure media can be conveyed or sealed off with this seal, where the medium may not get into contact with the metal. This type is FDA approved and admitted for food and pharmaceutical drugs.

Type JS

The series JS is a variant of the RS type, but with a machined synthetic material jacket. Available in all sizes without additional costs. Mostly for small quantities. The jacket is available in PTFE or also in FDA approved UHMW-Polyethylene.









12. Hoses

RX-LABO SILICONE MEDICAL 60° Shore transparent

• "Medical Grade" : ST-EC-60-01

• FDA, USP and BGA compliant

Temperature: -70 °C up to +200 °C

Insertion : None

Working pressure : No



RX-LABO SILICONE MEDICAL

ERIKS art.nr.	Int. diameter	Wall thickness	Weight	Length coil
	mm	mm	mm	kg/m
10015203	2	1.5	0.02	25
10015204	2	2	0.03	25
10015205	3	1	0.03	25
10015206	3	2	0.04	25
10015207	4	1	0.03	25
10015208	4	1.5	0.04	25
10015209	4	2	0.05	25
10015210	5	1	0.04	25
10015211	5	2	0.05	25
10015212	5	3	0.09	25
10015213	6	1	0.03	25
10015214	6	1.5	0.04	25
10015215	6	2	0.06	25
10015216	6	3	0.10	25
10015217	7	1	0.04	25
10015218	8	2	0.07	25
10015219	8	3	0.13	25
10015220	8	4	0.18	25
10015221	9	1	0.07	25
10015222	10	2	0.10	25
10015223	10	2.5	0.12	25
10015224	10	3	0.15	25
10015225	12	2	0.12	25
10015226	15	3	0.20	25
10015227	18	3	0.22	25
10015202	19	3	0.25	25

12. Hoses


RX-SILIPRESS MEDICAL 70° Shore

• "Medical Grade"

• FDA, USP and BGA compliant

Temperature: -60 °C up to +180 °C

Insertion : Glassfiber



FRIKS

ERIKS art.nr.	Internal	Wall	Working	Bend	Weight	Length
	diameter	thickness	Pressure	radius	_	coil
	mm	mm	bar	mm	kg/m	т
	3	3	20	10	0.08	25
10015230	4	3	20	10	0.09	25
	5	3	15	15	0.09	25
10015231	6	3	12.5	15	0.09	25
	7	3	11	18	0.10	25
10015232	8	3.5	10	28	0.12	25
10015233	10	3.5	9	38	0.12	25
10015234	12.5	3.5	9	50	0.15	25
10015235	16	5	7.5	60	0.20	25
10015236	19	5	7.5	60	0.20	25
10015237	25	6	5	100	0.25	25

RX-SILIPRESS MEDICAL

Technical data at 20 °C.



12. Hoses

RX-DELIFIXX

- A flexible suction and discharge hose for use in wine cellars and breweries, in the food and beverage industry.
- White EPDM-Tube, food quality, high temperature-resistance to aggressive cleaning.
- Suitable for conveying alcohol (up to 40%), soft drinks and non-fatty foods.
- For the application of cleaning liquids please see our separate information sheet.
- The hose complies with the 'Recommendation XXI, Category 2' of BGVV, KTW and FDA.

Temperature:

tube shortely up to +95 °C for water, lowest temp. at which the hose remains flexible: -35°C, brief steam; sterilisation up to max. 130°C/30 min.

Safety factor: 3,15:1

Tube : EPDM, white, smooth, food quality

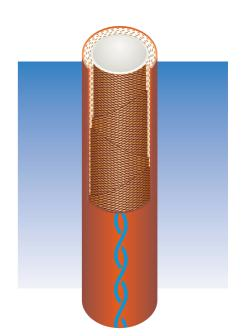
Reinforcement : textile, wrapped

Cover : NR/SBR, red, smooth, abrasion resistant, cloth impression

Identification :

- Blue marking stripe with text:
 "RX DELIFIXX BEER/WINE 12 BAR D"
- Embossed text:
 "RX DELIFIXX EPDM D diam. 12 bar "

RX DELIFIXX										
ERIKS art.nr.	Internal	Wall	Working	Vacuüm	Bend	Weight	Length			
	diameter	thickness	pressure		radius		coil			
	mm	mm	bar	%	mm	kg/m	т			
11088581	13	5	12	50	50	0.40	40			
11088582	19	5	12	50	100	0.55	40			
11088583	25	6	12	50	150	0.85	40			
11088584	32	8	12	50	170	1.45	40			
11088585	38	9	12	50	200	1.85	40			
11088586	40	10	12	50	250	2.25	40			
11088596	50	11	12	50	350	2.95	40			
11088597	65	12	12	40	450	4.05	40			
11088598	75	15	12	40	600	6.10	40			
11088599	80	15	12	30	650	6.40	40			
11088600	100	15	12	20	750	7.75	40			





12. Hoses/Flex-Rite

Non glass sight 'glasses'

Following extensive research and stringent testing, Flex-Rite have developed the use of and FDA approved thermoplastic translucent shatterproof tubing as a replacement for glass which provides a safe, hygienic and durable answer to in-line sight glasses and vessel level indicators as used in the Brewing, Food & pharmaceutical industries.


It is unique in that it has a totally nonstick surface, does not discolour and is virtually indestructible from the point of view of operator misuse, will withstand thermal shock, steam sterilisation and as it is one of the most chemically inert materials available to date, is impervious to all cleaning agents such as caustics/acids etc.

The tubing is available in 1/2", 3/4", 1.1/2", 2", 2.1/2", 3" and 4" nominal sizes and can be supplied with a full range of hygienic end connections to Flex-Rite's standard lengths or alternatively can be made-up to interchange with existing sight glasses of proprietary manufacture. The material is capable of being used at temperatures of up to 205°C but as it is a thermoplastic the working pressure is greatly affected by the operating temperature and application details must be taken into account when determining suitability. Under normal CIP conditions it is not always necessary to incorporate the addition of a S/S safety guard for sizes up to and including 2". Sizes above 2" are supplied incorporating S/S safety guards as standard.

All end fittings in contact with the product are manufactured in 316 S/S and are permanently attached by means of swaging which produces a totally hygienic coupling eliminating any ingress of product between the liner and the tube I/dia., identical in fact to that of our hose assemblies using our Lactafix Coupling System.

Shatter proof for extra safety

The Flex-Rite Sight 'Glass', because of its thermoplastic construction, can withstand the roughest of treatment. Even the most heavy handed operative will have difficulty inflicting damage - in fact it has been tested with hammer blows just to prove it can take the knocks.

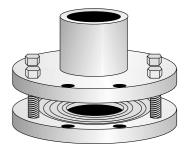




13. Gaskets

13.1. Rubbergaskets

Following sheets and gaskets are produced in FDA-compound, some in KTW compound.



ERIKS

Material	Hardness		S	uitable	for :		Temp.	S.G	Tensile s	trength	Remarks	Stock	Avail-
	+ colour	oil	fuel	acids	logen	ozon	±°C	kg/m ³	N/mm ²	Elong-			able
	° Shore									ation			sizes
										%			(mm)
GU 67	65°	4	4	2	3	3	-45/80	1,30	10	600	KTW approved for	-	1-20
NR-SBR	white										contact with water		inlay:
													1,5-6
GU 48	50°	4	4	2	2	2	-30/90	1,27	12	550	both sides smooth	1-10	1-30
white	white										for food industry		
											Lebensmittelecht		
EPDM 65 THT	65°	4	4	3	3	2	-30/150	1,12	13	300	KTW approved	-	1 à 10
	black										for water		
EPDM 90 THT	90°	4	4	3	3	2	-30/150	1,26	8,5	100	KTW approved	-	1 à 10
	black										for water		
EPDM THT	50°	4	4	2	2	1	-40/150	1,68	12	350	KTW approved	-	1-10
	black										VW 2.8.1.650		
											best quality for steam		
											peroxidisch vernet		
ERICA SILICONE	60°	3	3	2	2	1	-60/200	1,15	6	400	both sides smooth	0,5-10	1-10
MVQ	transp.										BGA execution		
											odourless; tasteless		
											suitable for food		
ERICA SILICONE 40	40°	3	4	4	4	2	-45/200	1,13	5	450	foll. FDA 177.2600	-	1-10
	blue										610 x 610 mm plate		
Viton [®] FDA	65°	1	1	2	2	1	-20/200	2,09	10,3	200	FDA compliant	-	1,5 à 3
FPM white	white										177.2600		
Neo 70	70°	3	4	2	2	2	-30/125	1,4	8,5	450	Lebensmittelecht	1-10	1-10
	white												

Standard Industrial qualities

1 = excellent, 2 = very good, 3 = good, 4 = bad

13. Gaskets

13.2. Gylon PTFE gaskets

Gylon Standard Style 3500 and Style 3501E

These general purpose gasketing materials offer significant advantages over conventional PTFE in regard to functionability at higher temperature/pressure combinations. Style 3500 and 3501 E GYLON gasketing conform to FDA specifications.

Gylon Off-White Style 3510

Style 3510 GYLON has a very wide chemical resistance (the optimum of all the GYLON gasketing products). It is particularly suited for service against hydrofluoric acid and other strong chemicals such as potassium and sodium hydroxide, hydrogen fluoride, aluminium fluoride and chrome plating solutions. Conforms to FDA specifications.

GYLON - technical data							
	GYLON standard	GYLON Blue	GYLON Off-White				
	Style 3501 E	Style 3504	Style 3510				
Temperature range	-210 to +260°C	-210 to +260°C	-210 to +260°C				
Pressure load	83 bar	55 bar	83 bar				
P x T, max. thickness : 1 and 1,5 mm	12000	12000	12000				
3,0 mm	8600	8600	8600				
Compressive creep strength (DIN 52913)							
150°C - 30 N/mm ²	16	15	14				
175°C - 50 N/mm²	25	-	-				
Modules at 100% Elongation (ASTM D1708)	11 N/mm ²	10 N/mm ²	9 N/mm ²				
Compressibility (ASTM F 36)	7-12%	25-45%	4-10%				
Recovery (ASTM F 36)	40%	30%	40%				
Creep relaxation (ASTM F 38)	18%	40%	11%				
Tensile strength (ASTM D 1708)	14 N/mm ²	14 N/mm ²	14 N/mm ²				
Sealability (ASTM F 37 B) ASTM Fuel A:							
Internal pressure = 0,7 bar, Gasket load = 7 N/mm ²	0,1 ml/h	0,12 ml/h	0,04 ml/h				
Gas sealability (DIN 3535/6)	0,10 cm³/min	0,15 cm ³ /min	0,10 cm³/min				
Leak rate (DIN 28090-2), λ 2,0	<0,001 mg/(s x m)	<0,001 mg/(s x m)	<0,001 mg/(s x m)				
Density (DIN 28090-2)	2,19 g/cm ³	1,70 g/cm ³	2,80 g/cm ³				
Quality	FDA	FDA	FDA				

13. Gaskets

13.3. GORE-TEX® gaskets

GORE-TEX® sealants are among the world's tightest, chemically resistant gaskets. They have proven value to companies that handle aggressive or toxic materials that must be kept in compliance with environmental and safety regulations. Made from 100% expanded PTFE, GORE-TEX® gaskets are suitable for use throughout the entire pH range, except molten alkali metals and elemental fluorine. They withstand temperatures from -450°F to 600°F (-268°C to 315°C) which makes them ideal for high temperature as well as cryogenic applications.

Physiological Safety


GORE-TEX®, gasket tape, GORE-TEX GR® Style R sheet gasketing and GORE-TEX® TriGuard may be safely used as articles or components of articles used in producing, manufacturing, packaging, processing, preparing, treating, transporting or holding foods. Physiologically harmless in prolonged installation at temperatures up to +260°C according to VDI/VDE guideline 2480, complies to FDA 21 CFR 177.1550 5PTFE) requirements for food.

GORE-TEX GR[®] Style R Sheet Gasketing

GORE-TEX GR® Style R Sheet gasketing is manufactured using Gore's unique proprietary expanded ePTFE process. Its multidirectional strength inhibits creep and cold flow and also limits the possibility of blow out. GORE-TEX GR® Style R Sheet gasketing is a development based on GORE-TEX GR® sheet gasketing. It provides a 6-fold increase in bend resistance making the gaskets easier to handle.

GORE-TEX® Gasket Tape

A form-in-place ePTFE gasketing material available in a variety of profiles to suit virtually any sealing configuration. Ideal for full-face gaskets where precise compressed thickness is essential.



GORE-TEX® Triguard

GORE-TEX® TriGuard gaskets are used to seal fragile pipe flanges with low bolt load. Unlike other gaskets, they seal tight and stay tight, even with varying flange conditions. Designed for low stress-to-seal flanges, GORE-TEX® TriGuard gaskets are ideal for contamination services and highly permeable fluids, chlorine and monomer service. Unaffected by even the most aggressive chemicals GORE-TEX® TriGuard gaskets combine all the properties of expanded PTFE with very good sealability.

Availability	DF	Series 300 and 600	GR Style R	TriGuard
	Tape	Tape	Sheet and cut gasket	
Installation	Apply overlap, cut,		Cut to shape, insert,	Standard DIN and
	tighten up		tighten up	ANSI dimensions
Temperature	-240°C to +270°C	-240°C to +270°C	-240°C to +270°C	-240°C to +270°C
range	for short periods	for short periods	for short periods	for short periods
	up to +315°C	up to +315°C	up to +315°C	up to +315°C
Pressure	210 bar	210 bar	210 bar	vacuum to 40 bar (600psi)
Chemical	pH 0-14	рН 0-14	рН 0-14	pH 0-14
resistance				
Sealing factor				
k _{1(PN40)} =	1,6 x b _D	2,5 x b _D	2,5 x b _D	
$k_0 x k_{D(PN40)} =$	1,95 x b _D	25,4 x b _D	25,4 x b _D	
Material	Expanded PTFE	Multi-directional orientated	Multi-directional orientated	Multi-directional orientated
characteristics		ePTFE	ePTFE	ePTFE



14. Mechanical seals

Mechanical seals for Food & Water Processing Industries require:

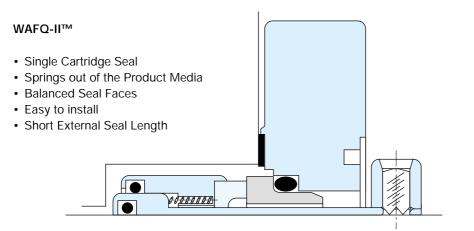
- Compliance to FDA Regulations
- Compliance to the Water Supply Regulations 1989
- · Hygienically profiled components in contact with the processed product media
- · Component design which minimises the likelihood of food entrapment

WAFQ[™] Water & Food Quality Seals

The AESSEAL® range of Water and Food Quality mechanical seals have been specifically designed to meet the stringent requirements of Food Processing Industries. All seal designs are available to suit the following shaft sizes (sizes marked with * are not available in WAFQ-IIITM design):

Imperial shaft sizes									
1.000″	1.625″	2.250"	2.875"*	3.500"*					
1.125″	1.750″	2.375″	3.000"*	3.625"*					
1.250″	1.875″	2.500"	3.125"*	3.750"*					
1.375″	2.000″	2.625″	3.250"*	3.875"*					
1.500″	2.125″	2.750″	3.375"*	4.000"*					

Metric shaft sizes (mm)									
24	33	45	58	70	95*				
25	35	48	60	75*	100*				
28	38	50	63	80*					
30	40	53	65	85*					
32	43	55	68	90*					








14. Mechanical seals

WAFQ-III™

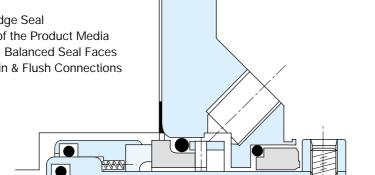
- Flush Connection
- Single Cartridge Seal
- Springs out of the Product Media
- Self Aligning, Balanced Seal Faces

Short External Seal Length

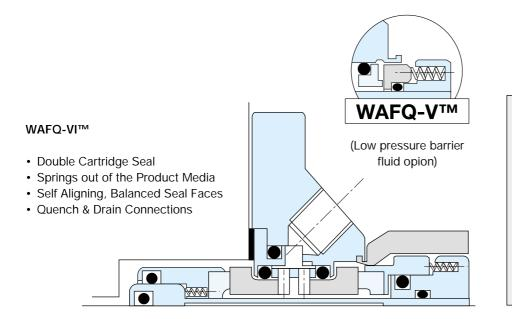


WAFQ-IV™

- Single Cartridge Seal
- Springs out of the Product Media
- Self Aligning, Balanced Seal Faces
- Quench, Drain & Flush Connections







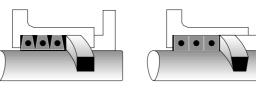


15. Braided packings

We have a few braided packings which have been tested by FDA and/or FMPA (Forschungs- und Materialprüfungsanstalt, Stuttgart, Germany). FMPA specialises on migration test of braided packings. You can receive a copy of the conformity test (in German).

Following braided packings are conform:

- Trapez pack 1 : FMPA • Trapez pack 12 : FMPA • Trapez pack 600 : FMPA + FDA : FMPA • Hamar 628 • Hamar 626 : FMPA : FMPA Ramilon • P10-P12-P17 : FMPA • A19 : FMPA + FDA • A15 : FMPA : FMPA + FDA • P600









Carbon Sealing Rings in FDA

We have developed a high performance carbon product under the name BK 230.

BK has certificates:

DVGW:

from technology-center KZW-Karlsruhe LMBG: from Fresenius Institute in Germany (Lebensmittel-und Bedarfsgegenständegesetzes FDA: Food and Drug Administration

Applications and Physical Properties

BK 2.	30
Resin	1
283	N/mm2
86	N/mm2
1,85	g/cm3
80	kp/mm2
0,1	%
5,8	x10-6
280	°C
	Resin 283 86 1,85 80 0,1 5,8

Outer Ø	Inner Ø	Length
21	6	80
33	10	80
41	17,5	80
44,5	11	80
50,8	19	80
50,8	25	80
57	12,7	80
57	23,8	80
63,5	19	80
63,5	31,8	80
73	38,1	80
79,4	47,6	80
32,5	28,6	80
34	38,1	80
34	44,5	80
35,7	50,8	80
101,5	63,5	80
108	69,9	80
114	69,9	80
127	69,9	80
128	97	80
139,7	88,9	80
139,7	104,8	80
158,8	79,4	80
174,5	101,6	80
211	107	80

FRIKS

16. Diaphragm valves

with its high-quality range of SED diaphragm valves, ERIKS can offer solutions for a wide variety of tasks. FDA approved diaphragms in EPDM, Silicon and PTFE/EPDM, are available for all types and sizes.

	Туре	DN	Actuator Pla Manually operated	astic Version Pneumatically operated	Actuator with stair Manually operated	less steel adaption Pneumatically operated
	190	6-12 1/4″ - 1/2″				Х
	290	6-12 1/4" - 1/2"			Х	
	188	8-15 1/2" - 3/4"		Х		
	289	8-15 1/2″ - 3/4″	Х			
	195	8-15 1/2" - 3/4"				Х
2	295	8-15 1/2″ - 3/4″			Х	
	385	15-80 1/2" - 3"		Х		
	985	15-100 1/2" - 4"	Х			
	495	15-100 1/2" - 4"				Х
	995	15-100 1/2" - 4"			Х	



17. Engineering plastics

New program will be issued during 2002!



Introduction

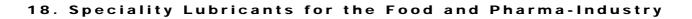
Whether in industry or in handicraft, when treating or processing food or pharmaceuticals the use of machines and other technical applications is gaining more and more importance. It is only with the support of machines that these products can today be produced profitably in large quantities. However, the quality of the products must not suffer. The food and pharmaceuticals manufacturers as well as manufacturers of machines and equipments have to trust in the fact that the used lubricants are technically reliable and hygienically perfect.

Since December 1996 the EU regulation 93/43/EWG has to be implemented in European countries. This hygiene guideline prescribes that all precautions and measures are taken to ensure harmless and consumption suitable food- and pharmaceutical stuffs. This compromises too that the risk of contamination of the product has to be kept as small as possible. The practical feasibility is based on HACCP (Hazard Analysis and Critical Control Points) including and monitoring all critical points of processing to ensure limits of contamination and product safety.

At points where incidental product contact with a lubricant is inevitable or cannot be excluded 100 %, OKS Speciality Lubricants for the Food and Pharma-Industry comply with these regulations. OKS Speciality Lubricants for the Food and Pharma-Industry comply with the regulations of FDA (Food and Drug Administration) and the hygiene requirements of the "Guidelines of Security 21 CFR 178.3570". They have been tested and approved by the USDA (United States Department of Agriculture) being previously the worldwide most rigid standard for hygiene concerning the incidental, technically inevitable food contact (USDA - H 1). This testing and certification procedure of the USDA stops in May 1998 but continues with the same rigid requirements by the NSF (National Sanitation Foundation).

Further worldwide accepted institutions for testing and certifying hygienic lubricants are the LGA (Landesgewerbe Anstalt) in Nuremberg/Bavaria, a state-owned German scientific institute for foodstuff research, the TZW (Technologiezentrum Wasser) in Karlsruhe/Germany, responsible for KTW approvals or the BPVA (Staatliche Brautechnische Prüf- und Versuchsanstalt of the technical University of Munich-Weihenstephan) which is a states-owned institute for the brewery industry.





Product Survey

OKS Speciality Lubricants for Food and Pharma - Industry

OKS 370	Multipurpose Oil	LGA / FDA / NSF-H1*
OKS 371	Multipurpose Oil, Spray	LGA / FDA / NSF-H1*
OKS 3720	Gear Oil, ISO VG 220	FDA / USDA-H1 / NSF-H1
OKS 3730	Gear Oil, ISO VG 460	FDA / USDA-H1 / NSF-H1
OKS 3750	Adhesive Lubricant with PTFE	FDA / NSF-H1*
OKS 3751	Adhesive Lubricant with PTFE, Spray	FDA / NSF-H1*
OKS 3760	Multipurpose Oil	FDA / USDA-H1 / NSF-H1
OKS 3770	Hydraulic Oil, ISO VG 46	FDA / USDA-H1 / NSF-H1
OKS 4220	Extreme-Temperature Bearing Grease	LGA / FDA / NSF-H1*
OKS 470	White Universal High-Performance Grease	LGA
OKS 471	White Universal High-Performance Grease, Spray	LGA
OKS 474	Fluid Grease	FDA
OKS 475	High-Performance Grease	LGA
OKS 476	Multipurpose Grease	FDA / USDA-H1 / NSF-H1
OKS 477	Valve Grease	FDA / BPVA
OKS 478	Adherent Grease	FDA / USDA-H1 / NSF-H1
OKS 479	High-Temperature Grease	FDA / USDA-H1 / NSF-H1
OKS 1110	Multi-Silicone Grease	LGA / FDA / NSF-H1* / KTW / BPVA

FDA	=	Product formulation according to FDA
LGA	=	Approved and certificated by the LGA
USDA-H1	=	Approved and certificated by the USDA
NSF-H1	=	Approved and certificated by the NSF
		(* = certification recently applied)
BPVA	=	Approved and certificated by the BPVA
KTW	=	Approved and certificated by the TZW

ERIKS

				Product Su	irvey			
Product Designation	F	ields of App	plication		Main Advantages and Benefits		Additional Info for correct selection	
OKS 474 Fluid Grease (also for the food industry)		Biodegradable (degradability above 80% acc. to CEC test). For filling and packaging machines. Also for chains if grease lubrication is required		Biodegradable (degradability above 80% acc. to CEC test). For filling and packaging machines. Also for chains if grease lubrication				OP-20
Colour / Main Components	Temperature Range (°C/°F)	Consis- tency NLGI grade	DN Factor (d x n)	Base Oil Viscosity + 40°C/ +104°F (mm²/s)	Drop Point (°C/°F)	Four-Ball Test Rig welding load (N)/ wear scar under 800 N (mm)	Corrosion Protection SKF emcor method	Packaging
light coloured/ organic polymer, ester	-20°C/+160°C +4°F/+320°F	0	500.000	130	+220°C +428°F	1,400/1.8	0 and 0	tins of 1kg hobbocks of 5 kg hobbocks of 25 kg drums of 180 kg

				Product Su	irvey			
Product Designation	F	ields of Ap	plication		Main Advantages and Benefits		Additional Info for correct selection	
OKS 475 High- Performance Grease (also for the food industry)		Synthetic grease especially for high number of revolutions and low temperatures. In the food industry particularly for filling and packaging machines.		pro plastic DIN 51 502: KFHC2-50				
Colour / Main Components	Temperature Range (°C/°F)	Consis- tency NLGI grade	DN Factor (d x n)	Base Oil Viscosity + 40°C/ +104°F (mm²/s)	Drop Point (°C/°F)	Four-Ball Test Rig welding load (N)/ wear scar under 800 N (mm)	Corrosion Protection SKF emcor method	Packaging
light coloured/ PTFE, lithium, soap, polyalphaolefin	-50°C/+140°C -58°F/+285°F	2	1,000,000	35	+200°C +392°F	1,700/1.7	0 and 0	tins of 1kg hobbocks of 5 kg hobbocks of 25 kg drums of 180 kg

				Product Su	irvey			
Product Designation	F	ields of App	olication		Main Advantages and Benefits		Additional Info for correct selection	
OKS 476 Multipurpose Grease for the Food Industry				9	Resistant f	sal application. to alcaline and acid tion and cleaning agents.	DIN 51 502: KF2K-20	
Colour / Main Components	Temperature Range (°C/°F)	Consis- tency NLGI grade	DN Factor (d x n)	Base Oil Viscosity + 40°C/ +104°F (mm²/s)	Drop Point (°C/°F)	Four-Ball Test Rig welding load (N)/ wear scar under 800 N (mm)	Corrosion Protection SKF emcor method	Packaging
light coloured/ aluminium- complex soap, white oil	-20°C/+120°C -4°F/+248°F	2	400.000	67	+250°C +482°F	2,200/1.8	0 and 0	cartridges of 400 g, tins of 1 kg, hobbocks of 5 kg, hobbocks of 25 kg, drums of 180 kg

				Product Su	irvey			
Product Designation	F	ields of Ap	plication		Main Advantages and Benefits		Additional Info for correct selection	
OKS 477 Valve Grease for the Food Industry					Resistar Froth	taste and odour. ht to sterilization. of beer is not affected.	DIN 51 502: K3P-10	
Colour / Main Components	Temperature Range (°C/°F)	Consis- tency NLGI grade	DN Factor (d x n)	Base Oil Viscosity + 40°C/ +104°F (mm²/s)	Drop Point (°C/°F)	Four-Ball Test Rig welding load (N)/ wear scar under 800 N (mm)	Corrosion Protection SKF emcor method	Packaging
light coloured/ inorganic thickener, polyalphaolefin	-10°C/+160°C +14°F/+320°F	3	not applicable	1,200	none	not applicable	not applicable	tins of 100 kg tins of 1 kg hobbocks of 5 kg hobbocks of 25 kg

				Product Su	irvey				
Product Designation	F	ields of Ap	plication			n Advantages nd Benefits	Additional Info for correct selection		
OKS 478 Adherent Grease for the Food Industry					Long Resistar acid d	ly adherent and sealing. g service life. nt to alcaline and isinfection and ning agents.			
							DIN 51 502: K2	2N-20	
Colour / Main Components	Temperature Range (°C/°F)	Consis- tency NLGI grade	DN Factor (d x n)	Base Oil Viscosity + 40°C/ +104°F (mm²/s)	Drop Point (°C/°F)	Four-Ball Test Rig welding load (N)/ wear scar under 800 N (mm)	Corrosion Protection SKF emcor method	Packaging	
light coloured/ aluminium- complex soap, white oil	-20°C/+150°C -4°F/+302°F	2	500.000	67	+200°C +392°F	not applicable	not applicable	tins of 1 kg, hobbocks of 5 kg, hobbocks of 25 kg, drums of 180 kg	

				Product Su	urvey				
Product Designation	F	ields of App	olication			n Advantages nd Benefits		onal Info ct selection	
OKS 479 High- Temperature Grease for the Food Industry				Ĩ	temperatu parts ar materials and hot v alcaline ar	ice life even at high res. Also for mould ad rubber elastic exposed to cold vater. Resistant to ad acid disinfection leaning agents.	DIN 51 502: KPF1P-20		
Colour / Main Components	Temperature Range (°C/°F)	Consis- tency NLGI grade	DN Factor (d x n)	Base Oil Viscosity + 40°C/ +104°F (mm²/s)	Drop Point (°C/°F)	Four-Ball Test Rig welding load (N)/ wear scar under 800 N (mm)	Corrosion Protection SKF emcor method	Packaging	
light coloured/ aluminium- complex soap, polyalphaolefin	-25°C/+160°C +13°F/+320°F	1	350,000	400	+200°C +392°F	2,200/0.7	0 and 0	cartridges of 400 g, tins of 1 kg, hobbocks of 25 kg, drums of 180 kg	

				Product Su	irvey			
Product Designation	F	ields of Ap	plication		Main Advantages and Benefits		Additional Info for correct selection	
OKS 1110 Multi-Silicone Grease, physiologically harmless	Sealant and lubricant with adhesion on all kind of materials. No drying out, hardening or bleeding in a wide temperature range.							
Colour / Main Components	Temperature Range (°C/°F)	Consis- tency NLGI grade	DN Factor (d x n)	Base Oil Viscosity + 40°C/ +104°F (mm²/s)	Drop Point (°C/°F)	Four-Ball Test Rig welding load (N)/ wear scar under 800 N (mm)	Corrosion Protection SKF emcor method	Packaging
Transparent/ inorganic thickener polydimethyl siloxane	-40°C/+200°C -40°F/+392°F	3 other consis- tency classes on request	not applicable	9,500	none	not applicable	not applicable	tubes of 10 g, tubes of 100 g, cartridges of 400 g, tins of 500 g, hobbocks of 5 kg and 25 kg, drums of 180 kg

			Product Su	rvey				
Product Designation	F	ields of Applicatio	วท	Main Adva and Ber		Additional Info for correct selection		
OKS 370/371* Multipurpose Oil for the Food Industry		Iubricant with good						
Colour / Main Components	Temperature Range (°C/°F)	Density (g/ml)	Viscosity + 40°C/ +104°F (mm²/s)	Viscosity Grade ISO VG	Four-Ball To welding loa wear sca 800 N (m	nd (N)/ r at	Packaging	
colourless/ additives, white oil	-10°C/+180°C +14°F/+356°F	0.86	14	15	not determined		pump spray of 100 ml canisters of 5 l canisters of 25 l drums of 200 l aerosol of 400 ml*	

			Product S	urvey				
Product Designation	F	ields of Applicatio	ิจก	Main Advant and Benet			Additional Info correct selection	
OKS 3720 Gear oil for the Food Industry				Good antiwear p Long service life temperature and stability. Without odour. Resistant alcaline and acid and cleaning	by good oxidation taste and to steam, disinfection	DIN 51 502: C, CL, CLP		
Colour / Main Components	Temperature Range (°C/°F)	Density (g/ml)	Viscosity + 40°C/ +104°F (mm²/s)	Viscosity Grade ISO VG	Four-Ball Test Rig welding load (N)/ wear scar at 800 N (mm) FZG gear-test rig scuff load > 12		Packaging	
light-coloured additives, white oil	0°C/+160°C +32°F/+320°F	0.88	209	220			canisters of 5 l canisters of 25 l drums of 200 l	

			Product S	urvey				
Product Designation	F	ields of Applicatio	ิวท	Main Advant and Benet		Additional Info for correct selection		
OKS 3730 Gear oil for the Food Industry			Good antiwear pr Long service life temperature and stability. Without odour. Resistant alcaline and acid and cleaning a	by good oxidation taste and to steam, disinfection	DIN 51 502: C, CL, CLP			
Colour / Main Components	Temperature Range (°C/°F)	Density (g/ml)	Viscosity + 40°C/ +104°F (mm²/s)	Viscosity Grade ISO VG	Four-Ball Test Rig welding load (N)/ wear scar at 800 N (mm)		Packaging	
light-coloured additives, white oil	0°C/+160°C +32°F/+320°F	0.88	455	460	FZG gear-t scuff load		canisters of 5 I canisters of 25 I drums of 200 I	

			Product S	urvey					
Product Designation	F	ields of Applicatio	ิวท	Main Advant and Benet	0		Additional Info for correct selection		
OKS 3750/ 3751* Adhesive Lubricant with PTFE				Without colour a very adhesive lub with PTF High load carryin Resistant to wate alcaline and acid and cleaning	pricating oil E. g capacity. r and steam disinfection	DIN 51 502: CF, CLF 100			
Colour / Main Components	Temperature Range (°C/°F)	Density (g/ml)	Viscosity + 40°C/ +104°F (mm²/s)	Viscosity Grade ISO VG	Four-Ball Test Rig welding load (N)/ wear scar at 800 N (mm) 2,600/0.7 (at 300 N)		Packaging		
whitish/ PTFE additives, white oil	-10°C/+180°C +14°F/+356°F	0.87	100	100			canisters of 5 l canisters of 25 l aerosol of 500 ml*		

			Product Su	urvey				
Product Designation	F	ields of Applicatio	วท	Main Advant and Benei		Additional Info for correct selection		
OKS 3760 Multipurpose Oil for the Food Industry				Universally app good long-term la and strong ac propertie Without taste a	ubrification dhering es.			
Colour / Main Components	Temperature Range (°C/°F)	Density (g/ml)	Viscosity + 40°C/ +104°F (mm²/s)	Viscosity Grade ISO VG	Four-Ball 1 welding lo wear sca 800 N (r	ad (N)/ ar at	Packaging	
colourless/ additives white oil	-10°C/+180°C +14°F/+356°F	0.87	100	100	not detern	nined	canisters of 5 I canisters of 25 I drums of 200 I	

			Product S	urvey					
Product Designation	F	ields of Applicati	on	Main Advan and Bene			Additional Info for correct selection		
OKS 3770 Hydraulic Oil for the Food Industry	70 c Oil				ce life. evention. and odour.				
						DIN 51 50	2: C, CL, CLP, H, HL, HLP		
Colour / Main Components	Temperature Range (°C/°F)	Density (g/ml)	Viscosity + 40°C/ +104°F (mm²/s)	Viscosity Grade ISO VG	Four-Ball welding I wear so 800 N	oad (N)/ car at	Packaging		
light coloured/ additives mineral oil, ester	-15°C/+200°C +5°F/+392°F	0.88	46	46	not determined		canisters of 5 I canisters of 25 I drums of 200 I		

				Product Su	ırvey				
Product Designation	F	ields of App	olication			n Advantages nd Benefits	Additional Info for correct selection		
OKS 4220 Extreme- Temperature Bearing grease									
Colour / Main Components	Temperature Range (°C/°F)	Consis- tency NLGI grade	DN Factor (d x n)	Base Oil Viscosity + 40°C/ +104°F (mm²/s)	Drop Point (°C/°F)	Four-Ball Test Rig welding load (N)/ wear scar under 800 N (mm)	Corrosion Protection SKF emcor method	Packaging	
white/PTFE, organic polymer, perfluorinated synthetic oil	-20°C/+280°C +4°F/+536°F	2	300.000	500	none	9,000/0.6	0 and 0	tins of 500 g cartridges of 800 g, tins of 1 kg, hobbocks of 5 kg, hobbocks of 25 kg	

				Product S	Survey				
Product Designation	F	ields of Ap	plication			in Advantages and Benefits	Additional Info for correct selection		
OKS 470/471* White Universal High- Performance Grease (also for the Food Industry)				0	Safety res so For food	nstaining lubrication. serves through white lid lubricants. dstuff, textile, paper cision-mechanical industry.		2: KFK2K-30	
Colour / Main Components	Temperature Range (°C/°F)	Consis- tency NLGI grade	DN Factor (d x n)	Base Oil Viscosity + 40°C/ +104°F (mm²/s)	Drop Point (°C/°F)	Four-Ball Test Rig welding load (N)/ wear scar under 800 N (mm)	Corrosion Protection SKF emcor method	Packaging	
light coloured/, white solid lubricants, lithium, soap, mineral oil	-30°C/+120°C +22°F/+248°F	2	300.000	108	+195°C +383°F	3,800/0.3	0 and 0	tubes of 10 g tubes of 100 g cartridges of 400 g tins of 1 kg, hobbocks of 5 kg, hobbocks of 25 kg, drums of 180 kg, aerosol of 300 ml*	

19. Rubberqualities - Overview

		Elastor	mers and the	eir various pr	operties			
Chemical	Natural	Styrol-	Nitril-	Chloroprene	-	Fluor	Methyl	Poly
Nomenclature	Rubber	Butadien-	Rubber	Rubber	Propylene	Rubber	Silikon	vinylchlorid
	Rubber	Buna S	Buna N	(Neoprene®)		(Viton)		
			(Perbunan)					
Abbreviation as								
per ASTM D 1418	NR	SBR	NBR	CR	EPDM	FKM	MQ/MVQ	PVC-soft
Shore A								
Hardness Range (±5)	40-90	45-90	45-90	40-90	40-90	65-90	30-80	55-95
Tensile Strength N/mm ²	4-15	4-15	4-14	5-15	6-13	8-15	4-12	0
Recoil Elasticity at 20°C	++	+	0	+	+	0	0	
Abrasion Resistance	++	++	+	+	+	0	0	0
A Chemical Resistance	+	+	+	+	++	+++	+	++
A Oil Resistance	-	-	++	+	-	++	+	+
A Petrol Resistance	none	-	+	-	-	++	-	+
A Solvent Resistance	-	-	+	+	0	0	+	0
A Temp Stability in °C	-40 to +80	-30 to +80	-30 to +100	-25 to +100	-40 to +100	-20 to +200	-50 to +180	-25 to +60
Ozone Resistance	0	0	0	++	+++	++	++	0
General Climate								
Resistance	0	+	+	++	++	++	++	+
Gas Impermeability	0	0	+	+	0	+	-	
B Resistance to per-								
manent deformation	++	+	+	+	+	+	0	0
Adhesion to metal	++	++	0	+	0	0	0	
Dielectric Properties	++	+	+	0	++	+	+	0

A = In view of the multitude of chemicals, solvents, application temperatures and times the value quoted may vary in some cases. For example one type of elastomer which normally has only low resistance properties could show very good resistance to certain media.

B = At relatively high or low temperatures, resistance generally drops.

C = These are borderline values which, depending on the composition of the mixture, can vary.
 If used permanently in such borderline areas, this can lead to a change in the physical values. For such extreme applications it is advisable to use special elastomer mixtures.

- ++ = excellent to very good
- + = good
- 0 = satisfactory
- = low to very poor



20. Addendum

Doing business with ERIKS means:

- possibility of 'customer packaging'
- traceability through each product
- certification of FDA and USP conformity on request
- special migration test in our lab on demand, also for special products
- USP certification on request for some product lines
- FDA label on the packaging on demand.
- having access to the high performance seals rubbers and plastics
- having access to the development centers of our partners such as: DuPont-Dow, University Ghent, labo Richter, Clywd compounders, Northern Engineering, Rubberfab.
- having access to quality seals rubbers and plastics produced with the highest security for your application

21. Glossary

FDA Regulations for Rubber:

ERIKS offers its customers materials for their products that are used in numerous food contact applications. We find that often there is confusion over the definition of 'FDA Approved'. We hope this bulletin will clarify that definition and what ERIKS offers its customers with regards to materials intended to come in contact with food.

The United States Food and Drug Administration (FDA) issues guidelines for the manufacture of rubber articles used in the handling of food. These include the guidelines of what ingredients can be used in the production of rubber, in what proportions and what amount can be extracted when tested in relation to the food for which it is intended. The only FDA Guideline Rubber Development attempts to comply with is the FDA Title 21, part 177.2600, 'Rubber Articles Intended for Repeated Use'. Part 177.2600 lists numerous chemicals permitted in the manufacture of rubber articles intended for repeated contact with food. Parts 100 through 199 of the same FDA Title 21 regulate these chemicals. Rubber Compounders purchases from its suppliers those chemicals that are documented, by those suppliers, to comply with those regulations.

We offer three levels of compliance with the FDA Title 21, Part 177.2600 as follows:

1. Formulated with Ingredients Complying with FDA Title 21, Part 177.2600 Certification that the ingredients and proportions used comply with FDA Title 21, part 177.2600. There is no charge to the customer for this level.

2. Formulated and Tested to Meet the Requirements of FDA Title 21, part 177.2600 Certification that the ingredients and proportions used comply with FDA Title 21, Part 177.2600 and test results (ERIKS utilizes an independent laboratory for these tests) that the extractives comply with the same. A quotation is required, but the charges usually run in the hundreds of dollars and can take a few weeks to complete. (Not required for articles intended for use with dry food.)

3. FDA Approved

This involves formal submission to the United States Government Food and Drug Administration, costs ca. \$6000 and up and can take from 4 to 18 months to receive approval. A quotation will be supplied upon request.



21. Glossary

ACS: French norm for waterapproval

AOAC:

Products with this symbol meet requirements for a specific method as reported by AOAC International. AOAC International is a nongovernmental organization that tests and approves analytical methods according to recognized standards.

ASTM: American Society of Testing and Materials

- BGVV: German norm for food contact
- CEN: Comité Européen de normalisation
- CIP: Cleaning In Place
- DIN: Deutsche Industrie Norm
- DVGW: Deutsches Verein Gas-Wasser
- EHEDG: European Hygienic Equipment Design Group
- EN: European norm
- Eriflon: PTFE
- Eriseal: Energised PTFE seal
- FDA: Food Drugs Administration
- **FEP:** Fluorethylene propylene
- FFPM: Perfluorelastomer
- FPM: Fluorelastomer
- FKM: Fluorelastomer
- GRAS: Generally Recognised As Safe
- **GMP:** Good Manufacturing Practices

Gylon: Special filled PTFE from Garlock

HACCP:

Products with this symbol meet HACCP requirements for monitoring critical control points of your process control plan. HACCP stands for Hazard Analysis & Critical Control Point, a FDA and USDA regulatory plan to promote food safety and quality.

IAFP: International Association for Food Protection

ISO: International Organisation for Standardisation

ISO 9000:

Manufacturers who produce these products meet certain quality standards set by ISO-9000 quality program



21. Glossary

Kalrez®: Registered name PTFE DuPont-Dow for perfluorelastomers

KTW: German norm for waterapproval

LSR: Liquid Silicone Rubber

MVQ: Silicone

NNI: Nederlands Normalisatie Instituut

NSF:

National Sanitary Foundation. Products with this symbol have been tested and certified by NSF International. NSF is a nongovernmental agency that focuses on health-related standards for products and services.

PT cured: Platinum cured

PTFE: Poly Tetra Fluorethylene

SIP: Steam In Place

Teflex®: Encapsulated O-ring

Teflon®: Registered name PTFE DuPont-Dow

Tef-Steel®: Teflon-Stainless Steel

UHMW: Ultra High Molecular Weight

UL:

Products with this symbol are listed by Underwriters Laboratories, Incorporated (UL). Samples of these products have been evaluated by UL and meet the applicable UL Standards for Safety.

USDA: US Department of Agriculture

USP: United states pharmacopeia

Viton®: Registered name PTFE DuPont-Dow

VulcOring: O-ring produced out of cord

WRC: English norm for waterapproval

3-A: Symbol that assures that:

- equipment meets sanitary standards

- guidelines are established for compliance by sanitarians